

CLIMATE ACTION

Overcoming the COVID-19 Crisis and Accelerating Climate Actions for the Future



Zero Emission Токуо Zero Emission Tokyo Strategy 2020 Update & Report





A little over a year has passed since the Tokyo Metropolitan Government (TMG) announced the Zero Emission Tokyo Strategy

aiming for net zero CO₂ emissions by 2050 with the purpose of starting actions against the clear and present crisis of climate change together with all of Tokyo residents and businesses to fulfill our responsibility as one of the world's largest cities.

During this time frame, society has undergone a drastic and rapid transformation in the face of two major crises: the threat of infectious diseases and the climate crisis.

The world is stepping up its pace toward building a decarbonized and sustainable social system. A range of actors, such as nations, cities, and businesses, are competing with each other to take on the challenge of ambitious efforts that contribute to decarbonization. The world, from the business scene to every aspect of social life, is truly in an age of mega competition for decarbonization.

To achieve the **2050** goal of a Zero Emission Tokyo, actions taken during the decade leading up to 2030 are extremely important.

In this strategy, we have advocated 2030 Carbon-Half Style as a new vision for social change in Tokyo by 2030 to show the approaches and directions of the change in each policy area in order to accelerate effective efforts for decarbonization by keeping up with the trends of the world.

Halve greenhouse gas emissions in Tokyo by **2030**.

People tend to focus only on short-term numbers or efforts. To achieve this extremely challenging goal, we need to continue showing a vision of the decarbonized social system Tokyo should aim for, how our lifestyles should fit in it, and how we can reach it.

What kind of measures will be needed for the next 10 years? We will share this issue with a variety of actors, including Tokyo residents, businesses, and organizations, to take action in cooperation with all of them in addition to mobilizing a broad range of policies throughout TMG.

Even given the **COVID-19 crisis**, the climate crisis cannot wait.

To take action against the climate crisis that has become more serious, I announced the Climate Emergency Declaration: TIME TO ACT recently.

To avoid catastrophic damage caused by climate change and resolutely protect Tokyo residents, and Zero emission island

To keep Tokyo an attractive city that draws investment and business partners by calling attention to decarbonization,

In the spirit of the "TIME TO ACT" slogan, we will promote further collaboration to achieve the global common goal of decarbonization by calling on, at every opportunity, all actors in Japan and overseas to accelerate their actions.

"TIME TO ACT" - Now is the Time to Accelerate Effective Actions

For a Zero Emission Tokyo, Let's realize 2030 Carbon-Half Style

March 2021 KOIKE Yuriko Governor of Tokyo

lero emission bus







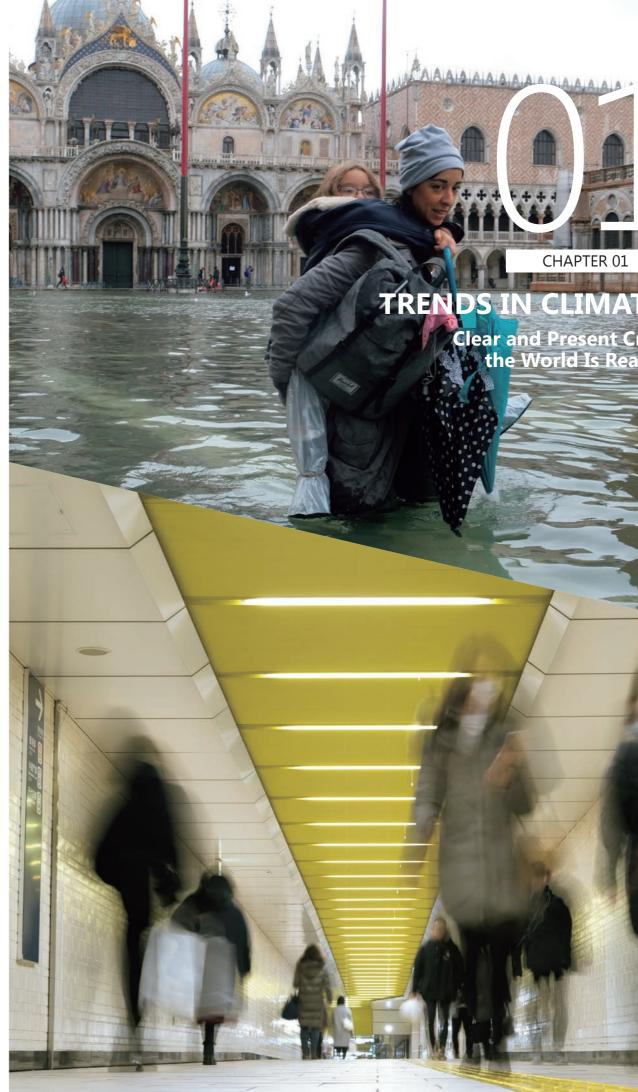






Zero Emission Tokyo 2020 Update & Report

- 03 CHAPTER 01 CHAPTER 01 TRENDS IN CLIMATE CHANGE Clear and Present Crises and the World Is Reacting
- 09 CHAPTER 02 UPDATING THE ZERO EMISSION TOKYO STRATEGY
- 19 CHAPTER 03 ACCELERATING AND STRENGTHENING POLICY DEVELOPMENT
- 20 Strategy I Energy Sector
- 24 Strategy II Urban Infrastructure Sector (Buildings)
- 28 Strategy III Urban Infrastructure Sector (Transport)
- 32 Strategy IV Resource/Industry Sector
- 42 Strategy V Climate Change Adaptation Sector
- 46 Strategy VI Engagement and Inclusion
- 51 CHAPTER 04 REALIZING A ZERO EMISSION TOKYO



TRENDS IN CLIMATE CHANGE Clear and Present Crises and the World Is Reacting

Π

Even given the COVID-19 crisis, the climate crisis cannot wait

Threat of Infectious Diseases and the Climate Crisis **Two Crises Facing** the World

Two crises threatening our future

Since first being discovered in December 2019, COVID-19 has spread very quickly all over the world, becoming a major crisis and having a tremendous impact on people's health and daily lives, socioeconomics, and other aspects. There are no signs of containment even after more than a year has passed since the outbreak.

Even in the midst of the fight against this pandemic, another crisis, that of the climate, relentlessly strikes us. Global warming continues to rage around the world, bringing about unprecedented natural phenomena and lifethreatening disasters.

We must overcome the struggle with COVID-19, clearly acknowledge the climate crisis that has become more serious, and continue to stand against the climate crisis.

* Greenhouse gases cause global warming. CO₂ accounts for approximately 90% of greenhouse gases emitted from Tokyo. Other greenhouse gases, such as fluorocarbons, account for approximately 10% in CO₂ equivalent.

04 Zero Emission Tokyo 2020 Update & Report

Impact of major weather disasters in recent times

Melting glaciers

India (February 2021)

◆ Collapse of Himalayan glaciers resulting in river flooding ◆ More than **200 people** dead or missing



Crop damage (Desert locusts)

Africa and the Middle East (2020)

- Large outbreak attributed to heavy rains of a cyclone
- USD 8.5 billion estimated losses (JPY 902.7 billion *calc

Over 35 million people* facing food insecurity

otal in the most affected countries - Ethiopia omalia, the Sudan, and Yen



Source: Food and Agriculture Organization of the United Nation

Heavy rains

Throughout Japan (July 2020)

◆ 84 deaths 16,599 houses damaged • JPY 220.8 billion damage to

agriculture, forestry, and fisheries





Kurume City, Fukuoka Prefecture (photographed on July 8, 2020) Source: Website of the Geospatial Information Authority of Japar



insurance losses (JPY 166.4 billion *calculated using ¥83.2)



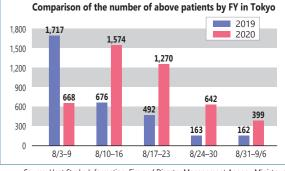
Tokyo Shimbun, March 1, 2020

Extreme heat

Throughout Japan (August 2020)

◆ 41.1°C in Hamamatsu City, Shizuoka Prefecture, on par with the highest temperature in Japanese history

◆ 43,060 patients seeking emergency care for heatstroke throughout Japan in August



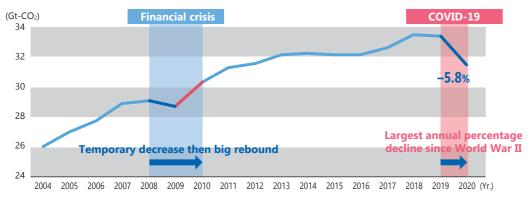
Source: Heat Stroke Information, Fire and Disaster Management Agency, Ministry of Internal Affairs and Communications * The foreign exchange rate used in the above captions is the closing price at the end of February 2021

Environmental changes due to the stagnation of socio economic activities

Global CO₂ emissions have fallen sharply due to the worldwide stagnation of socio economic activities caused by the spread of COVID 19, resulting in an improved air environment. On the other hand, there is concern about rebound from these changes with the resumption of activities.

Considering the post-corona era from a medium- to long-term perspective, we should not return to our previous state but aim for a sustainable society by increasing our resolve to take action against the climate crisis.

Global CO₂ emissions decreased by 5.8% from 2019



Source: Global Energy Review: CO2 Emissions in 2020, IEA (https://www.iea.org/articles/global-energy-review-CO2-emissions-in-2020)

Global air pollutants decrease during lockdown periods

Comparison of NO₂ concentrations in Europe

January 1 - 20, 2020 March -April 2019 March 13 April 13, 2020

© Contains modified Copernicus Sentinel data (2019 - 20), processed by KNMI/ESA

Source: Website of National Aeronautics and Space Administration (NASA) (https://earthobservatory.nasa.gov/images/146362/airborne-nitroge dioxide-plummets-over-china)

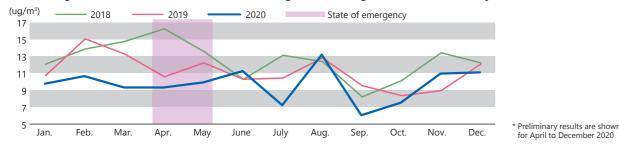
Comparison of NO₂ concentrations in China

February 10 - 25, 2020

(Lockdown period)

PM2.5 concentration tends to improve year-on-year

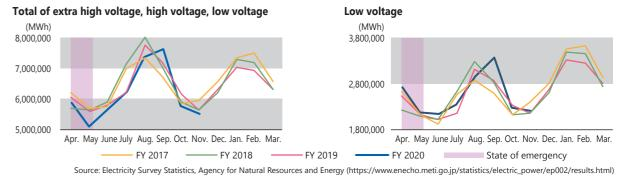
Changes in PM2.5 concentrations at monitoring stations (46 general stations) in Tokyo



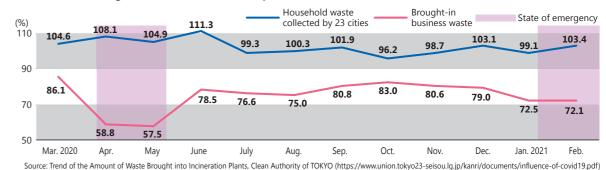
Various changes in society during the COVID-19 crisis

Various changes have appeared during the COVID-19 crisis, such as longer periods spent at home and the use of digital technology. To realize a sustainable society, we have to strengthen our efforts in light of these changes.

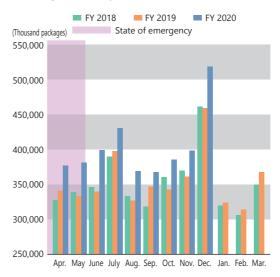
Electricity demand in Tokyo decreased overall but demand for low voltage electricity for households etc. increased



As for the amount brought into 23 cities' incineration plants, household waste increased but business waste decreased from 2019



Package delivery volume increased



Source: Truck Transport Information for December 2020, Ministry of Land, Infrastructure, Transport and Tourism (https://www.mlit.go.jp/k-toukei/content/001388225.pdf)

We need to strengthen efforts toward the realization of a sustainable society, taking into account changes brought about by COVID-19

More businesses use digital technology

IT measures taken against the spread of COVID-19

	60% 4	0%	20%	0		20	%	40
Introduction of remote work system	25%		37%		12%	<mark>3%</mark> 7%	6	
Introduction/addition of remote access environment	2	9%	279	6	14%	5%	8%	
Introduction/addition of communication tools	38%	6	26%	6	13%	<mark>4%</mark> 7	%	
Purchase/provision of additional PCs/ mobile devices		25%	259	6	17%	69	<mark>6 9%</mark>	
Enhancement of network infrastructure		26%	2	0%	16%	89	6 11%	
Online sales activities, including business talks		139	6 2	0%	12%	7%	13%	
Online recruitment activities, including company information sessions, interviews		149	6 1	9%	13%	7%	13%	
Adoption of Bring Your Own Device (BYOD)		18%	1	.8%	10% 4	<mark>%</mark> 8%		
Introduction/addition of information security tools		36%		L6%	13%	<mark>5%</mark> 1	L 0%	
Extensive digitization of transaction documents, including contracts		21	.%	15%	12%	7%	17%	
Extensive digitization of in-house documents, including application forms		26	i%	14%	11%	10%	15%	
Establishment of satellite offices (additional business bases to the head office)		1	18%	14%	11%	<mark>5%</mark> 7%	6	
Cloud-based file servers (file sharing tools)		30%		12%	10%	7% 1	.2%	
Enhancement/review of the corporate website		2	1%	12%	11%	7% 1	1%	
Start of online service business		2	1%	12%	10%	<mark>5% 9</mark> %	6	
Online sales channels, including a new EC site			19%	12%	10%	<mark>5%</mark> 8%	5	
Cloud-based mission-critical system		27	%	12%	9% 7	%	15%	
Already implemented with no In progress or scheduled to b within 3 months Scheduled to be implemented date determined	e implemented	c	mplemente ompleted icheduled 1		5	,		ıd

Source: Survey of the Impact of the COVID-19 Crisis on Corporate IT Trends (April 2020), ITR Corporation (https://www.itr.co.jp/company/press/200512PR.html)

The Dawn of the Era of Mega-Competition—Zero Emissions Becoming Mainstream in the World

Trend of decarbonization expanding around the world

The world powers make a big shift to decarbonization

With many nations aiming for decarbonization, the United States and China, two of the world's largest economic powers with the largest CO₂ emissions, as well as Japan have begun to make a big move toward decarbonization.

USA announced net zero GHG emissions by 2050, rejoining the Paris Agreement (Feb. 2021)

China announced net zero CO₂ emissions by 2060 (Sept. 2020) **Japan** declared net zero GHG emissions by 2050 (Oct. 2020)

Worldwide trend of a green recovery

In European and other countries, there is a movement aiming for a green recovery to "build back better" from the COVID-19 crisis while coping with the climate crisis, strongly promoting the transition to a decarbonized society.

EU considered climate change measures as one of core elements in the recovery fund, allocating more than 30% of the entire budget to this end

UK mobilized GBP 12 billion (approx. JPY 1.7 trillion) of government funds through the Ten Point Plan for a Green Industrial Revolution (Nov. 2020)

Comprehensive Economic Stimulus Package (June 2020) South Korea appropriated KRW 73.4 trillion (approx.

Germany utilized more than EUR 33 billion (approx. JPY

4.1 trillion) for climate change measures through the

JPY 7.3 trillion) for environmental measures through the Korean New Deal (July 2020)

Source: Material for the 146th Global Environment Subcommittee, Ministry of the Environment

Expansion of frameworks developed by cities and businesses

The world's largest framework formed by non-state actors: Race To Zero

The UNFCCC (United Nations Framework Convention on Climate Change) launched an international campaign, Race To Zero, to bring together ambitious efforts of non-state actors toward a shift to a decarbonized society.

International initiatives of businesses aiming for decarbonization

SBT (Science Based Target)

615 certified businesses including 91 Japanese businesses * GHG emission reduction targets set by businesses to hold the temperature rise to 1.5°C

Expanded decarbonization movement in economic activities

Mainly at global businesses, there is a growing movement that requests decarbonization efforts from business partners to decarbonize the entire supply chain.

In addition, there is an active movement to raise funds to promote decarbonization. Green or sustainability bonds are actively used to promote business that contributes to environmental improvement, resulting in an increase in the amount issued worldwide.

In this way, the promotion of decarbonization has become a major premise for all businesses to continue their economic activities.

RE100 (Renewable Energy 100%)

291 participating businesses including 50 Japanese businesses

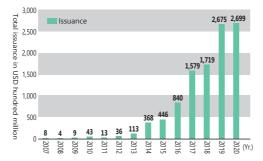
Participants consist of 471 cities

including Tokyo, 22 regions, 1,675

businesses, 85 major investors, and 569 universities (as of March 22, 2021)


* Efforts aimed at covering all business operations with renewable power alone Source: Website of the Ministry of the Environment (Mar. 9, 2021)

Changes in the issuance of green bonds in the world



Source: Changes in the Issuance of Green Bonds in the World, Ministry of the Environment

The world is in the era of mega-competition for decarbonization Tokyo needs to continue its efforts in light of this trend



124 countries and one region have

Source: Website of Agency for Natural Resources and Energy, Ministry of Economy, Trade and Industry





UPDATING THE ZERO EMISSION TOKYO STRATEGY

CHAPTER 02

2030 is an important milestone for the realization of a Zero Emission Tokyo

Formulation of the Zero Emission Tokyo **Strategy in December 2019 Clarifying net zero CO₂ emissions by** 2050 to start taking action

To pursue efforts to limit the temperature increase to 1.5°C and realize a Zero Emission Tokyo that will contribute to achieving net zero CO2 emissions worldwide by 2050, TMG formulated the Zero Emission Tokyo Strategy in December 2019.

We started a range of policies, sharing awareness of the climate crisis facing us, clarifying what we should aim for by 2050, practical efforts to be made, and roadmaps for the future, and calling on Tokyo residents, businesses, and organizations to assist in decarbonization actions.

Sustainable recovery from the COVID-19 crisis

COVID-19 has spread all over the world very quickly, damaging socio-economic situations, changing people's lives and behaviors, and causing a change in the mindset for climate change.

In European and other countries, there is a movement aiming for a green recovery to "build back better" from the COVID-19 crisis while coping with the climate crisis. TMG is promoting sustainable recovery that expands the perspective to a more sustainable lifestyle as well as protecting the environment by making full use of digital technology.

During the decade up to 2030, which is a critical date on the way to net zero CO₂ emissions by 2050, the movement toward decarbonization is accelerating around the world

Even given the COVID-19 crisis, the climate crisis cannot wait.

According to the Special Report of IPCC (Intergovernmental Par Climate Change), limiting the rise in global average temperature

- Requires global CO₂ emissions to be approximately halved by net zero by 2050,
- Which, in turn, requires a rapid and extensive transition to net energy, urban, infrastructure, and industrial systems.

Many nations are competing with each other to promote climat measures toward decarbonization by raising targets or developi pioneering initiatives.

For a sustainable society and economy in the future

To fulfill its responsibility as a major consumer of energy and resources, TMG announced the Climate Emergency Declaration: TIME TO ACT to accelerate actions against the climate crisis that has become more serious.

Actions against the climate crisis also contribute to solving social issues, such as health and livelihoods, security of resources and food, and are important factors for achieving the Sustainable Development Goals (SDGs).


For a brighter future, Tokyo will take the lead in accelerating actions.

Now is the Time to Accelerate **Effective Actions**

Accelerating actions against exacerbated climate crisis

- The climate crisis has become even more serious as the world faces an unprecedented crisis due to rampant COVID-19 spread.
- Actions taken during the decade leading up to 2030 are extremely important for the realization of net zero CO₂ emissions by 2050. This is our last chance to safeguard the future of planet Earth.
- As the world makes rapid progress toward decarbonization, Tokyo must further accelerate its actions as one of the world's largest cities.

TIME TO ACT: Tokyo Takes the Lead in Accelerating Actions



For details, visit the website of the Bureau of Environment.

	Global GHG emission reduction targets			
nel on e to 1.5°C	2030 targets			
y 2030 and	EU	55% from 1990		
t zero in	London	60% from 1990		
te change	Paris	50% from 2004		
ping	New York	40% from 2005		

(As of the end of Feb. 2021)

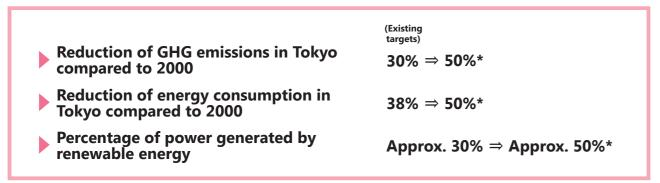


(Website of United Nations Information Centre

Ambitious target to accelerate actions— Announcing "Carbon Half" to halve GHG emissions by 2030

In January 2021, the governor of Tokyo announced that TMG will reduce GHG emissions in Tokyo by 50% compared to 2000 by 2030 in order to accelerate and strengthen actions taken during the decade up to 2030.

For the realization of "Carbon Half" by 2030, it is indispensable to strongly promote a further increase in energy efficiency and shift to the use of decarbonized energy. To this end, we aim to reduce energy consumption by 50% and increase the percentage of power generated by renewable energy to approximately 50% of the total sourced.



* TMG will discuss further these targets and initiatives for these aspects in the Tokyo Metropolitan Environmental Council

The trend toward zero emission vehicles is also accelerating

In countries and cities around the world, the trend toward zero emission vehicles is accelerating rapidly.

In December 2020, TMG announced that it will phase out the sale of new gasoline-only passenger cars and motorcycles in Tokyo to stay in line with world trends, demonstrate its commitment to being a leading eco-friendly city, and connect its excellent environmental technology to the sustainable growth of the Japanese economy.

- Phasing out the sale of new gasoline-only passenger cars in Tokyo \Rightarrow 100% (by 2030)
- Phasing out the sale of new gasoline-only motorcycles in Tokyo \Rightarrow 100% (by 2035)

Considering FY 2021 as the starting point for phasing out gasoline-only vehicles, TMG will promote the spread of zero emission vehicles by subsidizing vehicle purchases and infrastructure development as well as fostering momentum. In addition, by accelerating proactive actions in collaboration with the national government and automobile manufacturers, TMG will strive to make vehicles zero emission.

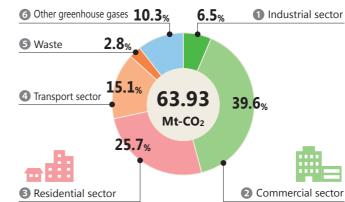
* Non-gasoline-only vehicles include ZEVs, such as electric vehicles (EVs), plug-in hybrid vehicles (PHVs), and fuel cell vehicles (FCVs), and hybrid vehicles (HVs)



Accelerating action in all areas is essential to reduce greenhouse gas emissions

Greenhouse gases are composed of energy-related CO₂ emitted from the final energy consumption including electricity, CO₂ from the incineration of waste, and other greenhouse gases, such as fluorocarbons and methane. To achieve "Carbon Half" by 2030 and net zero CO2 emissions by 2050, we need to accelerate decarbonization actions in all fields.

Sector breakdown of greenhouse gas emissions in Tokyo (preliminary results for FY 2018)

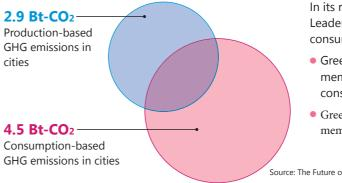


Responsibility of the metropolis of Tokyo: Contribution to reducing CO₂ emissions in other regions


Activities and lifestyle choices in Tokyo lead to CO₂ emissions in other regions at home and abroad

In Tokyo, a huge amount of energy, resources, and products are consumed and then discharged as waste. Most of the energy, products, and resources used in Tokyo are produced or extracted in other regions of Japan or overseas. Tokyo also relies on other regions for the recycling and final disposal of its waste. As one of the largest cities in the world, Tokyo needs to take the initiative in reducing CO₂ emissions in Japan and overseas.

Greenhouse gas emissions from 96 C40 member cities based on production and consumption







In its report published in 2019, C40 (C40 Cities Climate Leadership Group) indicates the importance of considering consumption-based greenhouse gas emissions.

• Greenhouse gas emissions based on production in the C40 member cities are 2.9 Bt-CO₂, and those based on consumption are 4.5 Bt-CO2

• Greenhouse gas emissions based on consumption in the C40 member cities are projected to nearly double by 2050

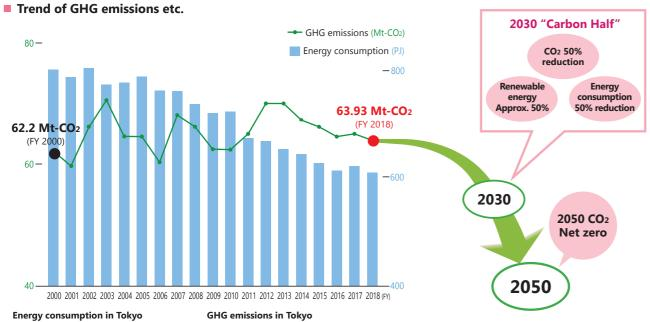
Source: The Future of Urban Consumption in a 1.5°C World, C40 Cities Headline Report

Reconstruction of the socio-economic structure is inevitable to achieve "Carbon Half" by 2030



- The path to realize "Carbon Half" by 2030 is by no means smooth, and it cannot be reached with merely gradual changes.
- We need to implement reconstruction and redesigning that will decarbonize the socio-economic structure in all fields, including business, civic life, and urban development, in addition to strengthening existing efforts.

TMG advocates "2030 Carbon-Half Style" as a vision for social change for "Carbon Half" by 2030



2.8%

-38.6%

23.6%

28.3%

-45.4%

49.3%

102.5%

nary results for FY 2018)

60

24

18

12

inary results for FY 201

		Sector	Results (Mt-CO2)
8.3	-24.2%	Total	63.93
9.6	-48.6%	Industrial	4.17
4.0	-7.1%	Commercial	25.30
86.8	0.7%	Residential	16.46
7.8	-50.3%	Transport	9.64
uivalents	are used for	Waste	1.79
		Other gases	6.57

Energy consumption passed its peak around FY 2000 Greenhouse gas emissions increased due to worsening CO2 emission factors of electricity after the Great East Japan Earthquake, but have decreased since FY 2012 because of reduced energy consumption and improvements in the emission factors

* The CO₂ emission factors of electricity are calculated by applying an emission factor for each fiscal year

Realizing Carbon-Half Style will bring about a sustainable city

Society in 2030 will define the future

The 2030 Carbon-Half Style advocated by TMG is not only a vision of social change that will be realized by 2030, but also actions or behaviors toward "Carbon Half."

What we are in 2030 virtually defines what society will look like in 2050. We need to turn the entire social system, including lifestyles and business models, in 2030 into a sustainable version capable of halving our carbon output. TMG's visions of change include:

2030 Carbon-Half Style (Excerpt)



with private businesses and others

 Urban development premised on the use of renewable energy, including the use of electricity from renewable energy generated outside Tokyo and the utilization of decarbonized heat

in the Tokyo metropolitan area

- Building the foundation for the use of hydrogen generated from renewable energy etc. from 2030 onward
- **Buildings**

Houses

Hydrogen

40<u>–</u>0

- Progress in the standardization of zero emission buildings at the time of construction and the transition of existing buildings to zero emission buildings Buildings forming cities to be decarbonized to attract sustainable investments etc.
- Progress in the standardization of zero-emission specifications for new houses and the provision of high thermal insulation for existing houses
- Resilient and healthy houses acting as a safety net for the life of Tokyo residents
- **Civic life**



Resources

Fluorocarbons

- consumption behavior

- motorcycles
- A resilient waste treatment system established based on the system with no manual operation and various 3R routes
- Mainstreaming 2R (reduce & reuse) businesses, including selling by weight, sharing, and reusable containers
- Shift to a sustainable circular society focusing on curbing food waste
- Progress in non-fluorocarbon air conditioners and freezer refrigerators, resulting in more products of such kind on the market
- Expansion of efforts to eliminate fluorocarbon leakage

• a more resilient, affluent, and livable city and

* Secondary energy equ

electricity calculation

Total

Industrial

Commercial

Residential

Transport

- Expansion of solar power generator installation and self-consumption in Tokyo in collaboration
- Accelerating the use of hydrogen energy while expanding the supply and demand of hydrogen

• Shift to a sustainable and prosperous lifestyle through the review of energy use and

Establishment of environmentally friendly multi-energy stations as social infrastructure Widespread ZEVs, from small to large sizes, due to diversified vehicle types; progress in mobility reform to deliver a society using autonomous driving and MaaS capable of meeting diverse needs Larger market for zero emission motorcycles accelerating the phaseout of gasoline-only

- By establishing a social foundation for decarbonization through these changes and going beyond the target of halving GHG emissions in 2030, TMG will realize
- an attractive city that encourages decarbonized business activities and attracts investment and business partners, which will lead to urban development that takes into account SDGs, including health and sustainable consumption

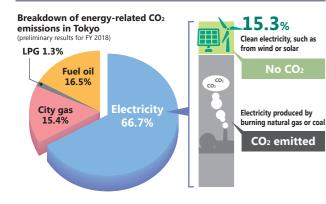
Let's start efforts and actions to halve CO₂ right now!

TIME TO ACT for

To realize "Carbon Half," each and every participant, including citizens, businesses, and administration, must work on halving CO₂ right now.



Approximately 70% of CO₂ comes from electricity, most of which is produced by burning fossil fuels.

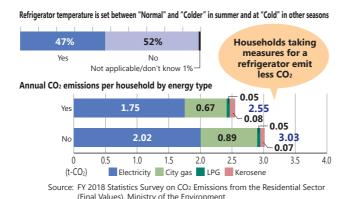


Households that cannot place solar panels on the roof can also use renewably sourced electricity, or "clean" electricity, by switching electricity contracts.

This is an initiative to help use clean electricity as well as lower electricity bills by recruiting prospective purchasers of clean electricity to increase purchasing power. Switching is so easy!




A refrigerator uses electricity 24 hours a day, 365 days a year. Half of households do not have power saving measures.

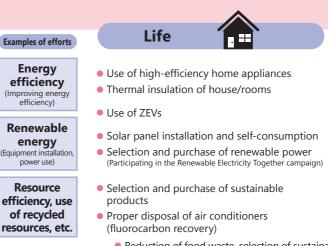


Think about how you usually move around. Cycling or walking as well as ZEVs can reduce CO₂ emissions.

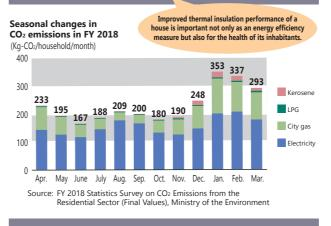
TMG is developing bicycle routes.



Carbon-Half Style

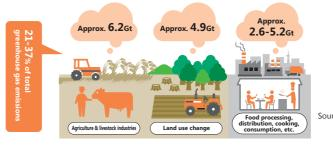


CO2 emissions increase more in winter than in summer. However, only approximately 20% of houses have adequate thermal insulation.



Eliminating food waste or purchasing sustainable products will help reduce CO₂ outside Tokyo.

Greenhouse gases are emitted as food goes through the various processes, including production, processing, and distribution, it takes to reach us. They account for 21-37% of global emissions. According to an estimate, approximately half of the world's emissions are related to the production of commodities.



Business

- Construction and supply of ZEBs and highly insulated houses
- Promotion of zero emission district development
- Realization of zero emission facilities
- Development, supply, and sale of non-gasoline-only vehicles
- Business activities using 100% renewable energy
- Supply of houses with solar panels and storage batteries
- Higher resource efficiency, more use of secondary raw materials

Reduction of food waste, selection of sustainable food, water efficiency, reduction of plastics, etc.

Sustainable products/services Reductions in supply chains

Tokyo is home to many roofs that are suitable for solar power generation. Moreover, solar power generation equipment can be installed with no setup costs.

By using leasing or other means, solar power generation equipment can be installed with no setup costs incurred by homeowners.

This is a good chance for homeowners to commence using solar panels. Homeowners can rest assured that repair services will be provided in the event of a failure.

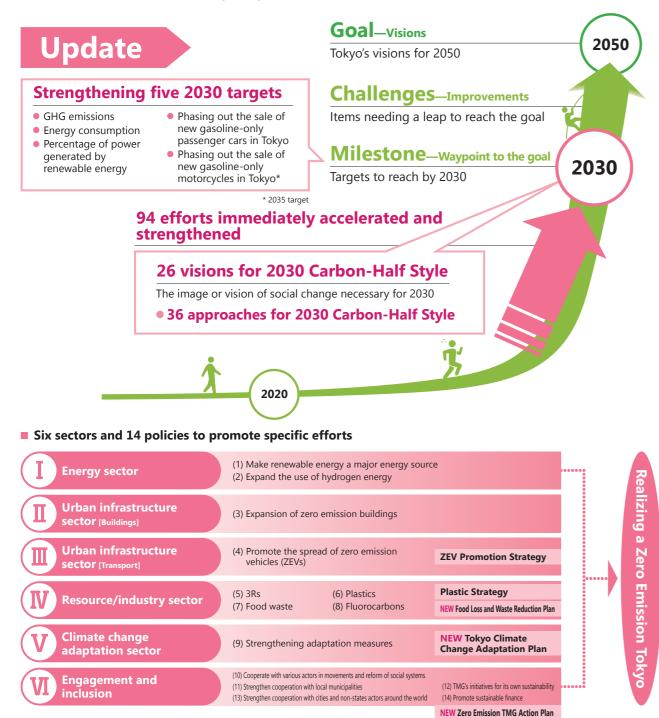


Strengthening strategies to realize "Carbon Half" by 2030

The Zero Emission Tokyo Strategy, formulated in December 2019, systematized priorities for TMG into six sectors and 14 policies, and clarified the goals for 2050 and the targets and actions for 2030.

In order to accelerate the actions over the next decade, this update has strengthened the targets (milestones) to be reached. It advocates 2030 Carbon-Half Style as a vision of social change necessary to realize "Carbon Half" by 2030 and shows the approaches toward 2030 Carbon-Half Style and the efforts to be immediately accelerated and strengthened.

TMG will promote the update by considering it as an initiative based on the "Tokyo in the Future" Strategy formulated in March 2021 as a new guiding principle for TMG.



* Individual plans and strategies have been formulated for sectors requiring prioritized measures. In FY 2020, three new plans were formulated: Tokyo Food Loss and Waste Reduction Plan, Tokyo Climate Change Adaptation Plan, and Zero Emission TMG Action Plan.



CHAPTER 03

ACCELERATING AND STRENGTHENING POLICY DEVELOPMENT

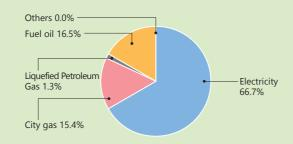


Make renewable energy a major energy source

* Renewable energy is part of the earth's resources, such as sunlight, wind, and geothermal heat, and always exists in nature.

Necessity of making renewable energy a major energy source

- Tokyo is a major consumer of energy. To realize a decarbonized society, it is essential to maximize energy consumption efficiency and switch to decarbonized energy.
- Approximately 70% of CO₂ emissions in Tokyo are related to power consumption. Since almost all electricity is supplied from other regions, decarbonizing the electricity supplied from the power grid is crucial. We also realize the need to promote the decarbonization of thermal energy at the national as well as local level.
- Considering the future era of massive introduction and supply of renewable energy, local production and consumption of renewable energy, which does not impose a heavy load on the power grid, is important for improving local resilience.
- Breakdown of energy-related CO2 emissions in Tokyo by fuel type (preliminary results for FY 20



Status guo of making renewable energy a major energy source

Status quo > Percentage of power generated by renewable energy

- Energy consumption compared to 2000
- Installation of solar power generation equipment in Tokyo
- Renewable power used at TMG facilities (governor's bureaus/departments)
- The use of electricity from renewable energy and the installation of solar power generation equipment is expanding year on year in Tokyo. TMG facilities have started using power entirely from renewable energy, including a 100% renewable power purchase policy at the TMG city hall and post-FIT electricity generated in Tokyo
- TMG is promoting the introduction of equipment by residents and businesses in Tokyo through its financial support, helping introducing equipment locally producing/consuming renewable energy in buildings and solar power generation on home roofs with no setup costs

Trends in renewable energy

Local production and consumption of renewable power contributing to improvements in resilience

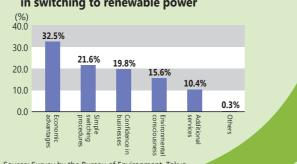
More frequent heavy rains and other natural disasters further emphasize the importance of sustainable urban development that can maintain urban functions even in a disaster or emergency. That is why the local production and consumption of renewable energy is attracting more attention, and contributes to securing a stable lifeline even in such a natural disaster.

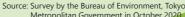
Installation of solar power generation equipment in Tokyo is at the beginning stage

Solar panels have been installed on approximately only 4% of buildings deemed "suitable (including conditionally suitable)" for the installation in the Tokyo Rooftop Solar Register (potential map) etc. As the purchase price under the national FIT system* decreases or the quantity of equipment for which the purchase period of FIT has ended increases from 2019 onwards, we need to expand the introduction of renewable energy based on the characteristics of Tokyo.

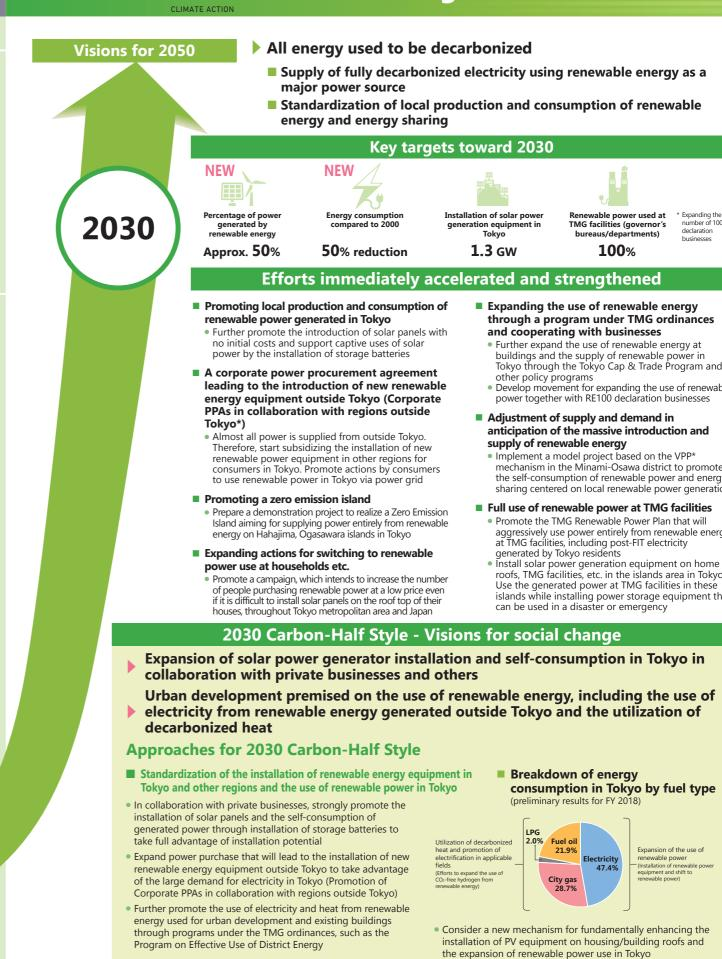
Shift to the use of renewable power is at the beginning stage

Some large facilities in Tokyo are introducing equipment by themselves, but only approximately 9% of them have renewed their contract to that for renewable power and only approximately 5% of households have done the same. A survey conducted by TMG shows that approximately 50% of Tokyo residents are interested in the use of renewable power, citing prices and other economic advantages as well as simple switching procedures as considerations for shift to renewable power.





* The national government's system for purchasing renewable power from a power generator at a fixed price for a certain period



* Power purchase agreement that promises to purchase electricity from renewable power sources for a certain period of time * Virtual Power Plant. A mechanism for centrally controlling, as if it were a single power plant, demand, generation, and storage of electricity, utilizing IoT and the cloud

2020

-----回洗回 100 慤

Considerations for shift to renewable power answered by households interested in switching to renewable power

Approx. 3% (FY 2019) TMG is also promoting the use of renewable power by Tokyo

15.3% (FY 2018)

Reduced by 24.2%

572-MW (total in FY 2018)

(preliminary results for FY 2018)

residents through a renewable electricity group buying project, and the use of renewable energy by businesses in Tokyo through a mechanism to encourage the use of renewable power with the Tokyo Cap & Trade Program



Tokyo rooftop solar register (potential map)

TIME TO ACT Accelerating Actions

number of 100 Tokyo through the Tokyo Cap & Trade Program and other policy programs Develop movement for expanding the use of renewable power together with RE100 declaration businesses mechanism in the Minami-Osawa district to promote the self-consumption of renewable power and energy sharing centered on local renewable power generation aggressively use power entirely from renewable energy roofs, TMG facilities, etc. in the islands area in Tokyo. islands while installing power storage equipment that

Expand the use of hydrogen energy



TIME TO ACT Accelerating Actions

Necessity of expanding the use of hydrogen energy

- Hydrogen has many excellent features, such as diversification of energy supply and emergency response, allows energy storage of large amounts and for long periods, and is also prospective as an adjusting power at the time of the massive introduction and supply of renewable power. Utilizing hydrogen is expected to facilitate the decarbonization of thermal energy that is difficult to electrify.
- TMG will actively promote the effective use of hydrogen-related technologies, advance energy efficiency and decarbonization in all fields, and encourage the revitalization of the market and further technological innovation, backing up the market from various perspectives, such as institutional and financial aspects. We will proceed with examination into the utilization of CO₂-free hydrogen from renewable energy and the use of hydrogen energy looking ahead to the era of massive introduction and supply of renewable energy.

Status guo of expanding the use of hydrogen energy

Status quo Introduction of fuel cell vehicles

- Expanded use of residential fuel cells
- Expanded use of commercial and industrial fuel cells
- Introduction of fuel cell buses
- Development of hydrogen stations

1,097 (total in FY 2019) Approx. 62,000 (total in 2019) Approx. 2.5 MW (total in 2019) 43 (total in FY 2019) 17 (total in FY 2019)

- Fuel cells have been attracting attention in recent years as devices that also contribute to improvements in resilience, but are yet to become widespread.
- Hydrogen stations need financial support for development as they are expensive at the development phase as well as during operation.
- In addition to subsidizing fuel cells, FCVs, FC buses*, hydrogen stations, and equipment using hydrogen from renewable energy, TMG has encouraged the national government to ease regulations and raised awareness of Tokyo residents in collaboration with businesses.

* FCVs: fuel cell vehicles/FC buses: fuel cell buses

Trends in hydrogen energy

The world accelerates the move toward using CO₂-free hydrogen indispensable for decarbonization

In July 2020, the EU announced its Hydrogen Energy Strategy aimed at significantly expanding the use of hydrogen from renewable energy. Australia and other countries are seeing a movement to manufacture and export CO2-free hydrogen taking advantage of abundant renewable energy.

In March 2020, in Fukushima Prefecture of Japan, an experimental study was started at one of the world's largest hydrogen production equipment using electricity from solar power generation.

Further promoting the social implementation of hydrogen energy technology is necessary in preparation for a future full scale use of CO₂-free hydrogen from renewable energy

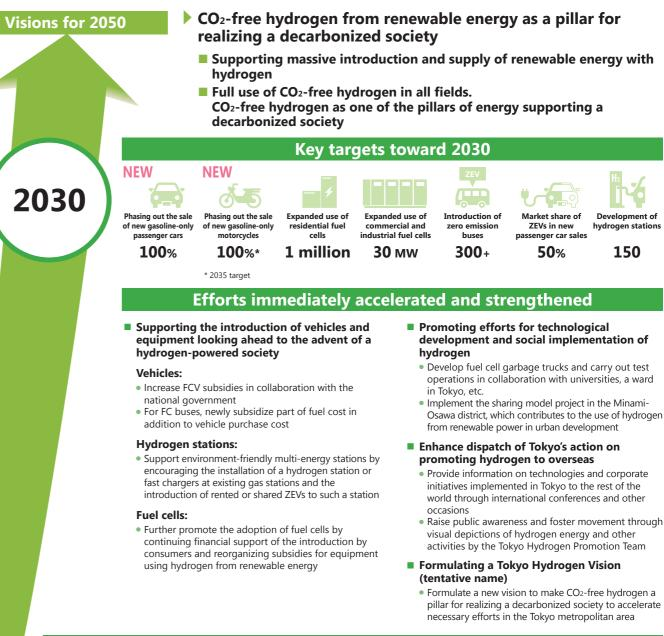
In Japan, hydrogen has been promoted mainly for fuel cells, FCVs, and FC buses. Hydrogen is energy that is related to a wide range of industries and is projected to be used for many purposes, such as power generation and heat utilization. While the demonstration of hydrogen power generation is underway on production equipment, industry organizations and other bodies have raised the need of efforts to decarbonize heat by utilizing hydrogen

Toward a society fully making use of CO2-free hydrogen generated from renewable energy, we need to promote the social implementation of hydrogen energy technology in fields with higher potential, such as large vehicles for business use, electricity, and heat utilization, aiming to further expand demand.





Fuel cell garbage truck



2030 Carbon-Half Style – Visions for social change

- of hydrogen in the Tokyo metropolitan area
- etc. from 2030 onward

Approaches for 2030 Carbon-Half Style

- Creating more demand for hydrogen in the Tokyo metropolitan area
- Stimulate commercial and industrial demand for hydrogen use, such as commercial vehicles and electricity in Tokyo metropolitan area, by promoting inter-business collaboration, and facilitate further social implementation of hydrogen technology
- In preparation for the upcoming massive introduction and supply of renewable energy, consider a mechanism to support the spread of hydrogen from renewable energy, which is effective for long-term and large-scale storage of surplus electricity

2020

Fuel cell bu

Accelerating the use of hydrogen energy while expanding the supply and demand

Building the foundation for the use of hydrogen generated from renewable energy

- Promoting the introduction of fuel cell-based transportation for business use
- Promote the early social implementation of fuel cell-based transportation for business use, including buses, based on the consideration of demonstrating the operation of FC trucks and FC forklifts in coastal areas in Tokyo
- Urban development in the bay area centered on renewable energy and hydrogen
- Utilize green technology to promote urban development that uses 100% clean energy centered on renewable energy and hydrogen to cover the energy used in the area

Strategy II Urban Infrastructure Sector (Buildings)



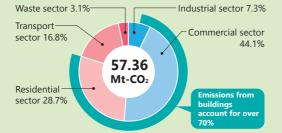




Necessity of expanding zero emission buildings

- More than 70% of Tokyo's CO₂ emissions come from buildings. Eliminating emissions from buildings with high CO₂ emissions is a common goal of cities around the world, and essential if they wish to attract investment and business partners.
- Buildings are used for decades, and those constructed from now on will define the Tokyo of 2050. It is essential that all buildings, whether new or existing, achieve high energy efficiency, use renewable energy, and fully utilize materials with lower CO2 emission levels, such as wood.
- It is also necessary to ensure high thermal insulation performance from the perspective of disaster prevention and measures for heat or health, and consider the use of buildings in the future, such as an increased prevalence of telework.
- Status quo of expanding zero emission buildings
- Status quo
 Greenhouse gas emissions compared to 2000
 - Energy consumption compared to 2000
 - Percentage of power generated by renewable energy
- Greenhouse gas emissions had increased due to the deterioration of a CO₂ emission factor of electricity which accounts for approximately half of energy consumption, but have decreased since FY 2012 because of reduced energy consumption and an improved emission factor of electricity
- The reduction rate of energy consumption of the residential sector is smaller than those of other sectors, the efforts need to be strengthened
- To reduce greenhouse gas emissions, it is important to switch to the use of renewable energy for electricity, which accounts for half of energy consumption in Tokyo

Ratio of building emission in total CO2 emissions of Tokyo (preliminary results for FY 2018)



- **Increased by 2.8%** (preliminary results for FY 2018) Reduced by 24.2% (preliminary results for FY 2018) 15.3% (FY 2018)
- TMG operates the Tokyo Cap & Trade Program and other policy programs for buildings and provides energy efficiency support for small and medium-sized facilities in collaboration with regional financial institutions etc.
- We also provide support for new houses that meet the Tokyo Zero Emission House Standards and thermal insulation renovation of doors and windows of existing houses



Trends in the expansion of zero emission buildings

Increased awareness of decarbonized buildings

An increasing number of businesses and other entities, such as businesses declaring RE100 and institutional investors involved in ESG finance, place importance on climate change measures. There are also increasing calls from tenants for decarbonization, including the use of renewable power

Thermal insulation performance important for energy efficiency at houses

As air conditioning and hot water supply account for more than half of energy consumption at houses, thermal insulation performance is important for energy efficiency. The adoption rate of insulated houses in Tokyo is approximately 22%, which is lower than the national average of approximately 30%. For new detached houses, the adoption rate is estimated to be approximately 10% in total for national ZEHs* and Tokyo Zero Emission Houses Standards.

Changes in consciousness during the COVID-19 crisis

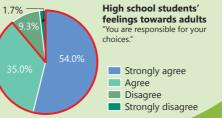
The COVID-19 crisis has brought an increase in citizens' awareness of environmental protection, connection with communities, and social contribution. There is a high level of awareness particularly amongst Generation Z (high school students to new recruits) that you must be personally responsible for making just choices.

Adoption rate of houses with double sash or double glazed windows



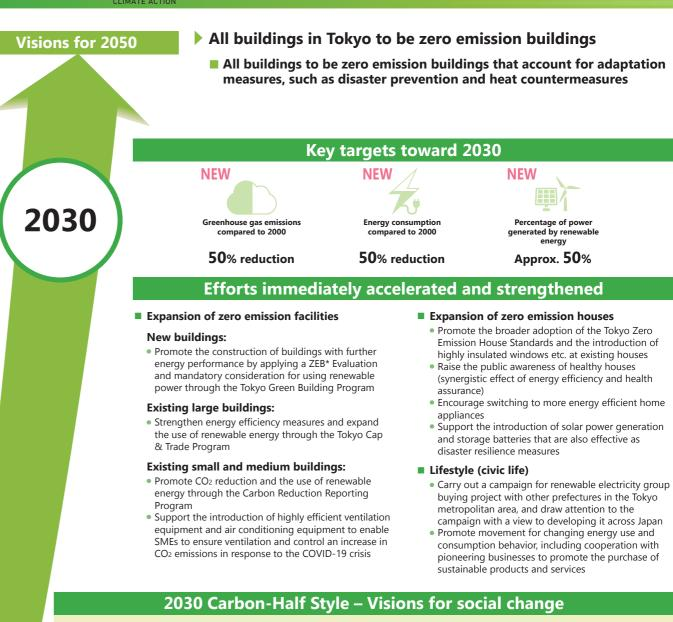
Source: Housing and Land Survey of Japan 2018, Ministry of Internal Affairs and Communications

Consciousness of youth in the time of COVID-19



Source: "Consciousness of Youth in the Time of COVID-19 -Wakamon, Dentsu Inc. (June 2020

* ZEH: Net Zero Energy House. A residential building that aims to make the balance of annual primary energy generated and consumed to zero. This is done through the introduction of renewable energy, in addition to realizing significant energy efficiency, maintaining the quality of the indoor environment by significantly improving thermal insulation performance of the shell, and introducing high-efficiency equipment systems



- the provision of high thermal insulation for existing houses
- Shift to a sustainable and prosperous lifestyle through the review of consumption behavior etc.

Approaches for 2030 Carbon-Half Style

- Acceleration of making all buildings zero emission by 2050
- Promote efforts to evaluate better real estate in financial terms, such as by conducting case studies on how to disclose information helpful for investment decisions
- Propose a future vision of buildings to be standardized in the 2030s toward 2050 and promote efforts in collaboration with businesses and financial institutions. Consider a new mechanism to expand the use of such buildings

* ZEB: Net Zero Energy Building. A state-of-the-art building that generates energy through means including solar power generation. These buildings significantly reduce annual energy consumption, and realize significant energy efficiency through devising architectural plans that also include the use of sun shields and renewable energy, as well as thermal insulation efficiency

2020

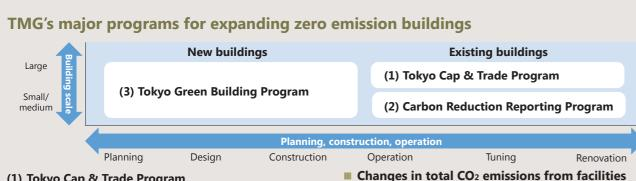
Progress in the standardization of zero emission buildings at the time of construction and the transition of existing buildings to zero emission buildings Buildings forming cities to be decarbonized to attract sustainable investments etc.

Progress in the standardization of zero emission specifications for new houses and Resilient and healthy houses acting as a safety net for the life of Tokyo residents

- Promote the development of zero-emission districts in collaboration with developers
- Further promote the installation of highly insulated houses and energy efficiency/renewable energy equipment with high specifications by introducing multiple levels into the criteria for the Tokyo Zero Emission House
- Accelerate efforts to establish sustainable consumption behavior in collaboration with businesses and organizations

Zero Emission Buildings Make Cities More Attractive

Making buildings zero emission not only decarbonizes cities but also contributes to making cities more attractive by strengthening resilience and improving living conditions. Various efforts are underway to keep Tokyo as a vibrant and attractive city which is fun to live in and comfortable to work in.



(1) Tokyo Cap & Trade Program

Column

- TMG introduced the Carbon Reduction Reporting Program for Small and Medium-Sized Facilities in FY 2010 to understand the status of CO2 emissions from small and medium-sized facilities and promote the implementation of energy efficiency measures.
- Items applied in FY 2020 (third compliance period) include: Compliance factors 27% at office buildings etc., 25% at factories etc
- · Expansion of incentives to use renewable power

(2) Carbon Reduction Reporting Program

- In FY 2010, we introduced the Tokyo Cap & Trade Program that requires large facilities to reduce total CO₂ emissions.
- Items applied in FY 2020 include
- Mandatory reporting on the use of renewable energy • A mechanism to evaluate excellent facilities, including the status of using renewable energy

Sustainable finance and real estate

Sustainable finance for realizing a sustainable society is rapidly expanding worldwide. The linkage of real estate to ESG investment is deemed to be important because it has great potential to contribute to solving environmental and social issues as a support of living conditions or economic activities.

While some businesses are actively working on the disclosure of information on ESG investment and SDGs in Japan, only 1% of respondents to an investor questionnaire answered that the disclosure was sufficient.

The spread of ESG real estate investment requires more discussions on how investment should be and how information should be disclosed.

Base year 2010 2011 2012 2013 2014 2015 2016 2017 2018/FY (3) Tokyo Green Building Program • TMG launched the Tokyo Green Building Program for new buildings

under the Tokyo Cap & Trade Program

1st compliance period

in FY 2002 Items applied in FY 2020 include:

2nd compliance period

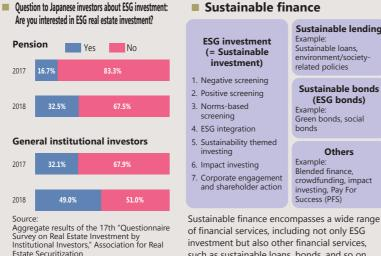
12.11

_

-13% -22% -22% -24% -25% -26% -26% -27% -27%

- · ZEB Evaluation, the highest rank in energy efficiency assessment of equipment systems

- Start of the evaluation of EV charger installation



such as sustainable loans, bonds, and so on

Office for Strategic Policy and ICT Promot Tokvo Metropolitan Go

Let all of us-the administration, businesses, and citizens—make the city more attractive.

(From August 25 to October 5, 2017) Aggregate results of the 18th "Questionnaire

vey on Real Estate Investment by

Institutional Investors," Association for Real Estate Securitization

(From September 19 to November 7, 2018)

Column

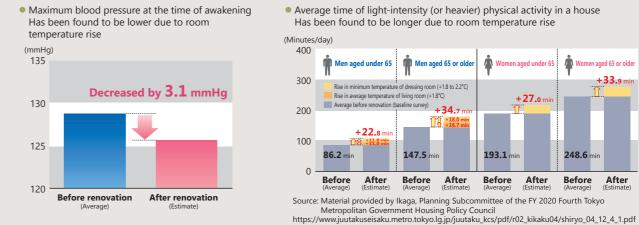
Improved Insulation Performance Results in an Energy-Efficient and Healthy House

Household energy consumption is particularly high in winter. An effective approach for energy efficiency at houses is to improve thermal insulation performance. Furthermore, it has become clear that maintaining a comfortable thermal environment by improving thermal insulation performance can have a positive effect on human health.

Effects of thermal environment at houses on human health

The WHO (World Health Organization) strongly recommends an indoor temperature of 18°C or higher to protect residents from adverse health effects from the cold. It also says that that temperature may be required at houses for the elderly and those with chronic illnesses in particular. Studies have shown that the thermal environment affects health.

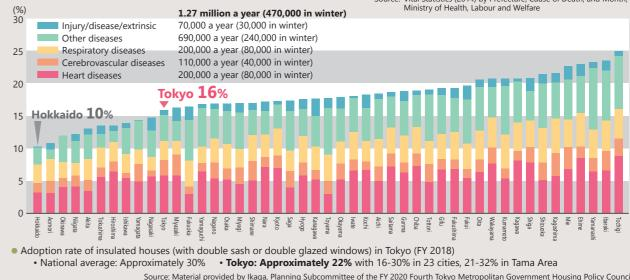
Examples of health effects from thermal insulation renovation



Houses in winter are very dangerous - Are warmer regions actually more dangerous?!

The average death toll of December to March has been found to be greater than that of April to November and this tendency is more obvious in warm regions than in cold regions. This can be attributed to the fact that housing with high thermal insulation performance is not as widespread in warm regions as it is in cold regions, causing room temperatures to be lower. The rate of increase of the winter death toll in Tokyo is 16%, which is 1.6 times that of Hokkaido, the northernmost prefecture of Japan.

Rate of increase of winter death toll (the proportion of monthly average death toll of December to March to that of April to November)



Thermal insulation of a house is critically important to protect our health.



15

14

- · Program coverage expanded to small and medium-sized
- buildings (total floor area 2.000 m² or more)

Sustainable finance

Source: Vital Statistics (2014) by Prefecture, Cause of Death, and Month,

Source: Material provided by Ikaga, Planning Subcommittee of the FY 2020 Fourth Tokyo Metropolitan Government Housing Policy Council https://www.juutakuseisaku.metro.tokyo.lg.jp/juutaku_kcs/pdf/r02_kikaku04/shiryo_04_12_4_1.pdf



Promote the spread of zero emission vehicles (ZEVs*)

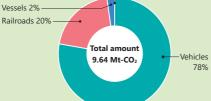
* ZEVs: Electric vehicles (EVs), plug-in hybrid vehicles (PHVs) (in EV mode), and fuel cell vehicles (FCVs) that do not emit CO2 or other exhaust gases during driving * Non-gasoline vehicles: ZEVs and hybrid vehicles (HVs) (Both ZEVs and non-gasoline vehicles include buses, cargo vehicles, and motorcycles in addition to passenger cars)

Necessity of promoting the spread of zero emission vehicles

- CO2 emissions from the transport sector in Tokyo account for 20% of the total with vehicles accounting for 80% of that. To achieve zero emissions in the transport sector, we have to not only change our behaviors to those that do not emit CO2, for example walking and using bicycles, but also decarbonize the vehicles we use.
- In addition to reducing CO₂, TMG will realize the full-scale spread of ZEVs that bring new social value, such as the role as an energy infrastructure taking advantage of their power storage and supply functions as well as the creation of new mobility services utilizing autonomous driving technology.

means of transportation in the transport sector (preliminary results for FY 2018) Aircraft 0% Vessels 2% -

Breakdown of CO₂ emissions in Tokyo by



Status quo of promoting the spread of zero emission vehicles

- Status quo Market share of non-gasoline vehicles in new passenger car sales 39.5% (FY 2019)
 - Introduction of zero emission buses
 - New small route buses* for sale limited to ZEVs in principle
 - ZEV infrastructure development Public fast chargers **Hydrogen stations**
- Approx. 300 (total in FY 2019) 17 (total in FY 2019)

1.4% (FY 2019)

62 (total in FY 2019)

- Public chargers and hydrogen stations are yet to become widespread as many of them are expensive to develop and operate
- The number of zero emission buses introduced by FY 2019 was limited to 62 due to higher prices and fewer vehicle types

• The sales ratio of new non-gasoline passenger cars has

increased in recent years, reaching 39.5% in FY 2019

 TMG is developing various promotion measures, including subsidies for ZEV purchase and support for infrastructure development

Trends in ZEVs

The trend toward zero emission vehicles is accelerating around the world as well as in Japan

We see a worldwide acceleration in strengthening and advancing efforts to make vehicles zero emissions. In Japan, the Prime Minister clarified the policy that by 2035 the only new vehicles sold will be electric in his policy speech made in January 2021.

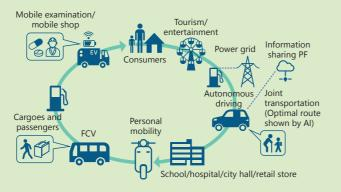
Advances in vehicle technology, entrants into ZEV manufacturing from other industries

Mobility services using new vehicle technology are expected to contribute to solving social issues. For example, the Ministry of Land, Infrastructure, Transport and Tourism first specified vehicle types for autonomous driving under specific conditions in November 2020 and mass-produced vehicles were released by manufacturers in March 2021.

The entry into ZEV manufacturing from other industries continues at home and abroad.

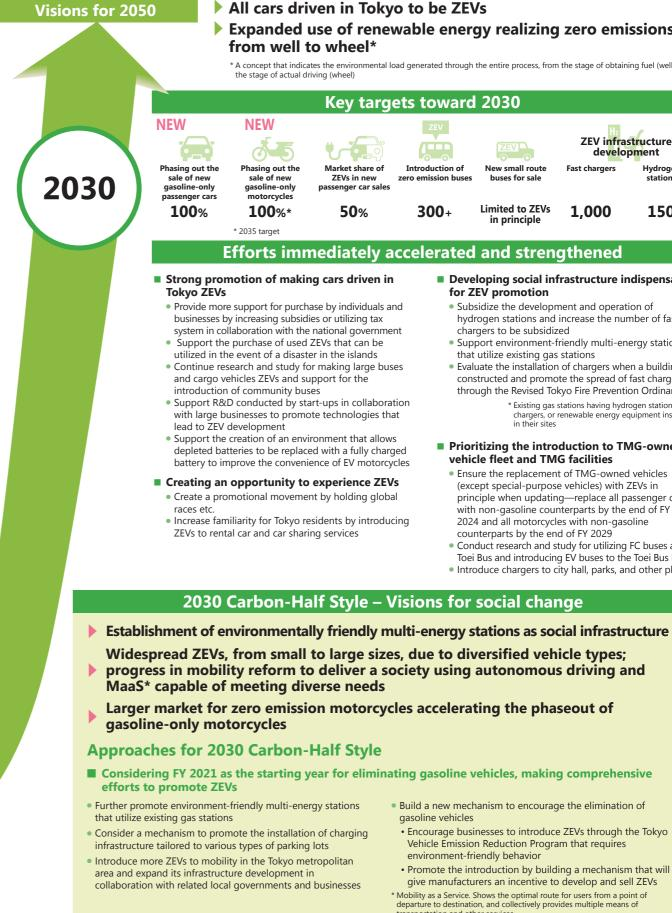
To promote the spread of ZEVs, we need to keep an eye on such technological advances.

Image of next-generation mobility and related services



Source: Material for "The Second Meeting on Structural Changes in Mobility and the Direction of Automotive Policy from 2030 Onward," Ministry of Economy, Trade and Industry (https://www.meti.go.jp/shingikai/mono_info_service/ mobility_kozo_henka/ pdf/002_02_00.pdf)

TIME TO ACT Accelerating Actions



2020

Expanded use of renewable energy realizing zero emissions

* A concept that indicates the environmental load generated through the entire process, from the stage of obtaining fuel (well) to

argets to	oward	2030		
	ZEV		ZEV infra develo	
	luction of ission buses	New small route buses for sale	Fast chargers	Hydrogen stations
6 30	00+	Limited to ZEVs in principle	1,000	150
ely accele	erated	and stren	gthened	
ven in duals and g tax vernment n be nds rge buses e llaboration gies that	for Z • Subs hydr char • Supp that • Evalu cons		nent and operat increase the nur ed riendly multi-en stations of chargers whe te the spread of	ion of mber of fast ergy stations* en a building is fast chargers on Ordinance rogen stations, fast
t allows y charged totorcycles e ZEVs g global ntroducing	vehic • Ensu (exc prin- with 2024 cour • Con- Toei	itizing the intro ile fleet and TM ure the replacemen ept special-purposi- ciple when updatin non-gasoline cour 4 and all motorcyclin- therparts by the en- duct research and s' Bus and introducin- oduce chargers to co	G facilities t of TMG-owned e vehicles) with 1 g—replace all p iterparts by the es with non-gas d of FY 2029 tudy for utilizing g EV buses to the	d vehicles ZEVs in assenger cars end of FY oline FC buses as e Toei Bus Lines
e – Visioı	ns for	social char	nge	

- Build a new mechanism to encourage the elimination of gasoline vehicles
- Encourage businesses to introduce ZEVs through the Tokyo Vehicle Emission Reduction Program that requires environment-friendly behavior
- · Promote the introduction by building a mechanism that will give manufacturers an incentive to develop and sell ZEVs
- * Mobility as a Service. Shows the optimal route for users from a point of departure to destination, and collectively provides multiple means of transportation and other services.

Column

Trends in Zero Emission Vehicles

TMG announced that it aims to eliminate the sale of new gasoline passenger cars by 2030 and new gasoline motorcycles by 2035 in Tokyo. Vehicle-related policies of overseas cities etc. have been changing rapidly in recent years.

Country	City etc.	Publication	Target year	Goal/regulation	Remarks	
USA	California	Sept. 2020	2035	• Limiting the sale of new passenger cars to ZEVs alone	• Will formulate rules to limit medium- and heavy-duty trucks driving in the state to ZEVs alone by 2045	
France	Paris	Oct. 2017	2024	Prohibition of diesel vehicles	Restrict entry into the city in the 2018	
	Fails	000.2017	2030	Prohibition of gasoline cars	Action Plan	
Canada	Quebec	Nov. 2020	2035	 Prohibition of the sale of new gasoline cars 	• Allocate more than half of the budget for a green economy plan to the transport sector, including the addition of charging equipment	
China ★:	Hainan	Mar. 2019	2030	Prohibition of the sale of gasoline cars	• Develop policies in three stages (by 2020, 2025, 2030)	
Japan	_	Jan. 2021	2035	• Limiting the sale of new vehicles to EVs alone	• Indicate the goal will be achieved around the mid-2030s in the Green Growth Strategy in December 2020 as expressed in the Prime Minister's policy speech in January 2021	
Japan	Tokyo	Dec. 2020	2030	• Eliminating the sale of new gasoline passenger cars	Consider FY 2021 as the starting year for	
		Dec. 2020	2035	• Eliminating the sale of new gasoline motorcycles	eliminating gasoline vehicles to make comprehensive efforts	

(Created based on information as of January 2021)

More prosperous life spurred on by the spread of ZEVs

The spread of ZEVs will not only eliminate CO2 emissions during driving, but also reduce environmental loads, including vehicle noise and exhaust gas.

Promoting the spread of ZEVs will facilitate the broader use of MaaS (Mobility as a Service).

In Japan, efforts are underway to promote MaaS, such as support for demonstration experiments as well as that for financial and know-how aspects provided by the Ministry of Land, Infrastructure, Transport and Tourism.

ZEVs, linked and integrated with services, energy, and infrastructure, are expected to help solve social issues by optimizing transportation, mitigating traffic congestion, ensuring power sources in emergencies, and stabilizing the power grid at the time of the massive introduction and supply of renewable energy.

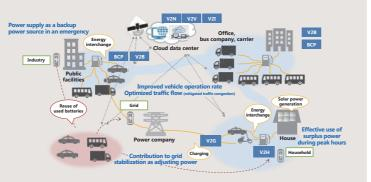


Image of collaboration between ZEVs and energy system

Source: Material for the 36th Basic Policy Subcommittee, the Comprehensive Resources and Energy Study Group, Agency for Natural Resources and Energy (https://www.enecho.meti.go.jp/committee/council/basic_policy_ ittee/036/036_005.pdf)

The spread of ZEVs will contribute to solving social issues and bring affluence to people's lives.

Column

Does Hydrogen Have a Color?

Green Hydrogen, Blue Hydrogen, Gray Hydrogen

One of the features of hydrogen energy is that it does not emit any CO₂ while in use and can be produced from a variety of sources.

Hydrogen itself is colorless and transparent, but it may be expressed in different colors, green, blue, or gray, for example, due to the differences in the manufacturing process. Green Hydrogen, in particular, is deemed most promising for decarbonization as it does not emit CO2 during the manufacturing process.

Green Hydrogen is produced by electrolyzing water using electricity derived from renewable energy

Turquoise Hydrogen is produced by the thermal decomposition of methane. Byproduct is carbon that is produced as a solid, not as CO₂

Blue Hydrogen is made from fossil fuel but does not release CO₂ into the air as CO₂ generated during the manufacturing process is captured and stored (CCS*)

Gray Hydrogen is made from fossil fuel, such as natural gas or petroleum

Where is Green Hydrogen made and used?

Green Hydrogen is produced through demonstration projects in Germany, Australia, and other countries. In March 2020, in Fukushima Prefecture of Japan, an experimental study was started at one of the world's largest hydrogen production units using electricity from solar power generation.

However, the production and utilization of Green Hydrogen is limited both at home and abroad, needing further efforts to expand its use.



Fukushima Hydrogen Energy Research Field (New Energy and Industrial Technology Development Organization)

When you find hydrogen, imagine what color it has.

* Abbreviation of Carbon dioxide Capture and Storage, the process that collects CO2 and stores or presses-fits it deep in the ground

TMG has already started using Green Hydrogen. For example, we support the introduction of Green Hydrogen utilization equipment. During the Tokyo 2020 Games, hydrogen produced with renewable energy in Fukushima Prefecture will be used to generate electricity at the athletes' village, which in turn will be used at some of athletes' facilities.



PR driving by FCV filled with Green Hydroger

Aiming for a society in which Green Hydrogen is fully utilized, TMG will further accelerate efforts for social implementation of hydrogen energy technology, including the expansion of demand for hydrogen.



TIME TO ACT Accelerating Actions

Necessity of promoting 3Rs

- The recycling system in Japan is guite well developed, but there is room for further efforts in the Reduce and Reuse aspects. Also, the system has big challenges yet to be resolved, such as overcoming its partial dependence on overseas countries.
- The consumption of natural resources has increased along with the population growth around the world, resulting in global concerns about resource use, and competition for resources. Furthermore, environmental destruction and biodiversity loss are accelerating, placing a heavy burden on the earth.
- To significantly improve resource efficiency in consumption and production while giving consideration to sustainability concerns, and limit resource consumption to within the range of the regenerative power of the earth, Tokyo will bring about significant changes in social structure.



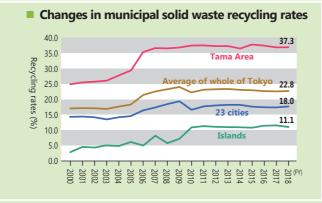
Status quo of 3Rs

Status quo Municipal solid waste* recycling rate

22.8% (FY 2018)

* Municipal solid waste is divided into household waste and general waste generated from business activities

- Municipal solid waste recycling rates have been flat for the last five years. However, recycling rates vary by region. In the Tama Area, where recycling is being promoted by controlling the amount of disposal by charging for household waste and through strict separation of waste, the municipal solid waste recycling rate has reached 37%
- TMG promotes and supports efforts for recycling containers and packaging, home appliances, and small electronic devices based on the Law for the Promotion of Effective Utilization of Resources and various recycling laws. In addition, we have started creating a new recycling mechanism for solar panels and disposable diapers



Trends in 3Rs

The point in question: How to best organize arterial and venous businesses

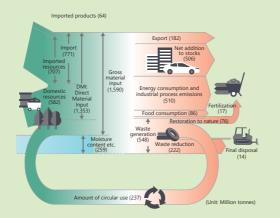
COVID-19 has affected various industries causing the suspension of operations at production bases or the stagnation of logistics in Japan and abroad, with approximately 80% of the entire industry seeming to be adversely impacted. A review of production and sales plans and changes in supply chains is underway in arterial industries*, which, in turn, requires vein industries* to do the same.

Waste treatment/recycling systems need optimization and enhancement

Waste treatment has to be maintained as part of social infrastructure even in an emergency, such as an outbreak of COVID-19. In response to changes in the social structure due to a super-aging population along with a decrease in population, there is an increasing demand for contactless and optimized operation at waste treatment sites and in business procedures.

While further promotion of recycling is required, the status quo is that sufficient waste suitable for high-quality recycling is not collected or optimal recycling is not always performed according to the type of waste. Therefore, we need to take measures to improve the level of recycling by taking advantage of the potential of waste treatment and recycling businesses.

Material flow in Japan (FY 2017)



Source: Annual Report on the Environment, the Sound Material-Cycle Society and Biodiversity in Japan 2020, Ministry of the Environmen

* Arterial industry collects and processes natural resources and manufactures, distributes, and sells products Vein industry collects used products and waste, recycles them, and disposes of them properly

Visions for 2050 2030 Municipal solid waste recycling rate Creating a mechanism for the effective use of resources utilizing AI/ICT technologies • Introduce AI, ICT, and robotics technologies into waste treatment and recycling systems, which have long

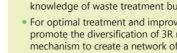
- Circular use of recycled resources
- · Based on the results of social demonstration research, build a mechanism for the circular use of waste, such as solar panels, for which recycling routes have not been established
- · Circular use of recycled resources by, for example, using products manufactured by converting incineration ash into cement raw materials as civil engineering and construction materials

- A resilient waste treatment system established based on the system with no manual operation and various 3R routes
- Realizing higher-quality recycling by making full use of advanced technologies

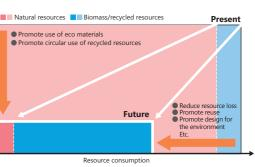
Approaches for 2030 Carbon-Half Style

- **Strengthening a waste treatment system** utilizing the know-how and potential of waste treatment businesses
- Aiming to build a resilient recycling system that responds to changes in social structure, search for and build a treatment process with no manual operation by making use of the knowledge of waste treatment businesses
- For optimal treatment and improved resilience in emergencies, promote the diversification of 3R routes by developing a mechanism to create a network of businesses involved in waste

2020



Establish the sustainable use of resources



Key targets toward 2030

37%



Efforts immediately accelerated and strengthened

- relied on human labor, to sophisticate and optimize work and improve the quality of processed materials

- Promoting contactless and optimized office work through digitization
- Contactless and optimized office work related to the consignment of waste treatment by expanding the use of electronic manifests
- Contribute to not only cost reduction but also improved business continuity by introducing RPA into office work



2030 Carbon-Half Style – Visions for social change

- Improving the level of recycling by incorporating advanced technologies into waste treatment and recycling processes
- In order to realize the sustainable use of resources through high-quality recycling, promote efforts to build treatment processes that utilize advanced technologies in collaboration with businesses involved in every aspect from separation to recycling

Revision of Sustainable Design Tokyo

• Taking into account international trends in resource use, revise Sustainable Design Tokyo and enhance a mechanism for waste treatment in order to deal with issues facing sustainable resource management and waste treatment in Tokyo



Necessity of measures for plastics

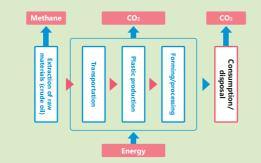
- CO2 is emitted at each stage, from the extraction of crude oil used for producing plastic through production, distribution, consumption, and disposal. The majority of plastic waste is subjected to heat recovery and incineration. Most of the plastic waste discharged from households and large office buildings in Tokyo is incinerated, resulting in 1.45 million tonnes of CO2
- Large amounts of plastic flow to the sea via rivers, causing deep concern about impacts to the marine ecosystem. With respect to countries that have imported plastic waste from developed countries, there have been reports on risks of environmental pollution, resulting in an urgent need to expand resource circulation routes in Japan.

Status quo of measures for plastics

Status quo Incineration of plastic waste from households and large office buildings

- Incineration of plastic waste from households and large office buildings remained unchanged at approximately 700,000 tonnes in FY 2018
- TMG formulated the Plastic Strategy in December 2019 to present the main targets for 2030 and the direction of new policies. We have developed policies and initiatives based on the strategy ever since

• As global plastic consumption is expected to increase sharply in the future, Tokyo will make the use of plastics sustainable and share its visions with the rest of the world.



Approx. 700,000 tonnes (FY 2018)

- Promote separate collection of plastic containers and packaging by providing financial support to local municipalities
- To reduce plastic waste generated from business activities, start trial efforts to dispatch 3R advisors to office and other buildings in collaboration with local municipalities
- Develop demonstration projects for building new domestic resource circulation routes, such as conversion into industrial raw fuels, as emergency measures in response to the tightening of import restrictions on plastic waste in Asian countries

Trends in plastics

Increased use of single-use plastics due to longer periods spent at home

While the amount of waste discharged by businesses is decreasing, the amount of food take-out containers, individual packaging, and mail-order packaging materials is increasing at home.

A movement of reuse revolution accelerated at businesses

Advanced businesses, which provide products in reusable containers at cafes or sell food and daily necessities by weight, have become more active all over the world. In addition, technological innovations continue in closed-loop recycling that provides virgin-quality recycled resin, and there is a growing movement to replace plastics with sustainable biomass materials.

New policies for plastics

In January 2021, the revised Basel Convention came into effect, requiring countries exporting dirty plastics to obtain the consent of trading partners. For marine plastics, new international agreements, frameworks, and other mechanisms are under consideration.

In Japan, discussions about legislation are underway in the Diet to promote the formulation of guidelines for reducing single-use plastics by manufacturers and distributors, the collection of plastic containers and packaging and products in collaborative efforts between municipalities, voluntary collection by distributors, and controlled discharging and consistent recycling of business plastic waste.





Paper barrier material that blocks sture or odors © Nippon Paper Industries Co., Ltd.





© Nissha Co., Ltd.



Wooden straws © Aqurahome Corp

Detergent sold by weight © Lawson, Inc.

11 8 8 8 81



Switching to paper cups and recycling © Itochu Pulp & Paper Corporatio



Recyclable tableware that can Marubeni Pulp & Pap Co., Ltd.



2030

households and large office

in collaboration with the media



- containers
- transportation routes and new technologies

Approaches for 2030 Carbon-Half Style

- Implementation of innovative technologies and business models
- Encourage the progress of the Reuse Revolution and promote efforts in collaboration with leading businesses etc. towards generalization and mainstreaming of new business styles and consumer behaviors, such as selling by weight, sharing, and using reusable containers for selling and purchasing

2020



TIME TO ACT Accelerating Actions

2030 Carbon-Half Style – Visions for social change

Mainstreaming 2R* businesses, including selling by weight, sharing, and reusable

Implementing closed-loop recycling through diversified and efficient collection/

* 2R stands for Reduce & Reuse


• In light of the progress in mono-material containers and packaging, the use of recycled plastics, and the development of closed-loop recycling technology for plastic waste, promote initiatives in cooperation with businesses in various fields to create a social system that optimizes product design, separate discharge, collection, and closed-loop recycling (using recycled plastic). Focus on promoting infrastructure development and rule-making for efficient separate collection, sorting, and transportation



Food waste

Necessity of measures for food waste

- Annual food waste in Japan in FY 2017 is estimated to be approximately 6.12 million tonnes, which is the equivalent to every person in Japan throwing away a bowl of rice every day.
- Before reaching us, food goes through production, processing, distribution, and other processes in each of which greenhouse gases are emitted. They account for 21-37% of global emissions. CO2 is also generated when disposing of food thrown away due to the expiration of its use-by date or other reasons. The impacts of food waste on climate change cannot be overlooked.
- TMG will foster momentum to work on reducing food waste and strongly promote voluntary actions and collaborative efforts by businesses and consumers. Toward 2050, we will build a virtuous cycle of food resources, giving consideration to food safety and food culture.



Status quo of measures for food waste

Status quo Food waste compared to FY 2000*

* Food waste of approx. 760,000 tonnes

- It is estimated that the total amount of food waste in Tokyo in FY 2017 was about 510,000 tonnes, of which about 385,000 tonnes were generated by businesses and 125,000 tonnes by households
- Based on the demand forecast using ICT and other technologies, TMG has implemented model projects in collaboration with businesses working to reduce food waste throughout the supply chain. We have also raised awareness of consumers through online content

-32.9% (FY 2017)

 In November 2020, the Proposal for Food Waste Reduction was compiled at the Food Waste Reduction Partnership Conference, which is composed of food-related

organizations and consumer groups. According to the proposal, the Tokyo Food Loss and Waste Reduction Plan based on current regulations was formulated in March 2021



Trends in food waste

The impact of the COVID-19 crisis on the food supply chain

The expansion of COVID-19 has significantly changed the balance between supply and demand, as shown by a sharp increase in demand for household food and a decrease in demand for food for commercial use. In order to respond to such a change, we need to strengthen the supply chain functions.

Responding to changes in people's consciousness and behavior

There are more opportunities to cook and eat at home due to social restrictions and other reasons, resulting in more occasions of take-out and delivery. As the number of people in need of assistance increases, more attention has been focused on efforts for helping one another, such as food bank activities. We have to accurately recognize these changes in people's consciousness and behavior, promote their understanding of measures against food waste, and encourage them to take concrete action.

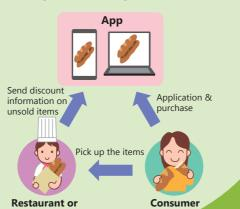
Development of businesses targeting food waste reduction

New private businesses have been launched recently to help reduce food waste by utilizing sharing apps to provide information on demand for food or unused food. It is important to accelerate such efforts in collaboration with related industries.





Image of a sharing app



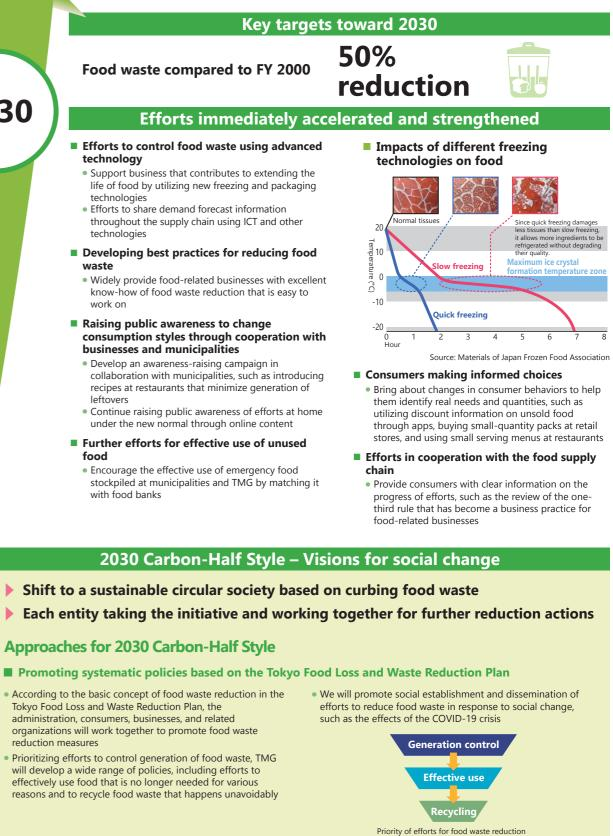


- TIME TO ACT Accelerating Actions Visions for 2050 Food waste compared to FY 2000 2030 Efforts to control food waste using advanced technology • Support business that contributes to extending the life of food by utilizing new freezing and packaging technologies • Efforts to share demand forecast information throughout the supply chain using ICT and other technologies Developing best practices for reducing food waste Widely provide food-related businesses with excellent know-how of food waste reduction that is easy to work on Raising public awareness to change consumption styles through cooperation with businesses and municipalities • Develop an awareness-raising campaign in collaboration with municipalities, such as introducing recipes at restaurants that minimize generation of leftovers Continue raising public awareness of efforts at home under the new normal through online content Further efforts for effective use of unused food • Encourage the effective use of emergency food stockpiled at municipalities and TMG by matching it with food banks 2030 Carbon-Half Style – Visions for social change Shift to a sustainable circular society based on curbing food waste Each entity taking the initiative and working together for further reduction actions Approaches for 2030 Carbon-Half Style
 - According to the basic concept of food waste reduction in the Tokyo Food Loss and Waste Reduction Plan, the administration, consumers, businesses, and related organizations will work together to promote food waste reduction measures
 - Prioritizing efforts to control generation of food waste, TMG will develop a wide range of policies, including efforts to effectively use food that is no longer needed for various reasons and to recycle food waste that happens unavoidably

2020

Zero food waste through reduction and food recycling

Maximize efforts to control the occurrence of food waste and eliminate remaining food waste by converting it into feed and fertilizer



Column

Better relationship with products in a sustainable way The Keywords: From Cradle to Cradle

Since the industrial revolution, humankind has produced many goods and prospered under the mechanism of extracting resources from the earth, making products, and throwing away unwanted items.

Such an economic model has consumed resources faster than the regenerative capacity of the earth and discharged an enormous amount of waste that the earth cannot handle.

The conditions of the overuse of the earth are decreasing its productive power, resulting in the loss of biodiversity, degeneration of the land, deforestation, and depletion of resources. Furthermore, resource consumption beyond the earth's limits as well as mass production, mass consumption, and mass disposal generate a large amount of CO₂, which causes climate change and affects life on Earth.

How many Earths do we need to sustain human life?

Source: Global Footprint Network, Research Institute for Hu



We are consuming natural resources 1.7 times faster than the earth regenerates itself, which means we are using 1.7 Earths. An estimate indicates that if all human beings lived like people in Tokyo, they would need 3.1 Earths. We are borrowing the resources future generations should use and consuming all those resources now.



A large amount of CO2 is generated at each stage of the development of products through to their disposal. To realize zero emissions, we need not only to decarbonize energy, including the use of renewable energy and more efficiency in energy use, but also to switch to a circular economy

Goodbye to a society of "mass production, mass consumption, and mass disposal!" Toward a society that continues using "existing products"

In response to the critical situation of the earth, such as the loss of biodiversity and climate change, we have to change the conventional way of "mass production, mass consumption, and mass disposal" and use resources efficiently and carefully.

Aiming to shift from the existing economic model, businesses in Japan and overseas are already creating innovative, circular products and services that contribute to the sustainable use of raw materials and goods.

Examples of circular products and services which are sustainable uses of resources

Right to repair



The EU recognizes consumers' right to repair and is improving access to the repairability of products or information on product repairs. In France, for example, repairability score which shows ease of repair must be indicated on home appliances and PCs.



Repairability score (example) Ease of repair is indicated on a scale of 1 to 10 and color coded

Source: French Ministry of Ecology Transition

These efforts will also strengthen local resilience in the event of a spread of an infectious disease or a natural disaster. The COVID-19 pandemic has disrupted the supply chain on a global scale. Building a mechanism that allows resources and products to be circulated and sustainably used in local communities will not only revitalize the local economy and promote employment, but also help create a sustainable and resilient society.

> Sustainable use of resources - From cradle (Earth) to cradle Let's be more mindful in how we use products.

Column

Biodiversity Crisis

What is biodiversity?

Biodiversity is a term which describes an abundance of living things and ecosystems.

There are a variety of creatures in different types of nature on Earth, which live interconnectedly and in support of each other. Our lives are built on the blessings of biodiversity.

As for Tokyo, a large amount of food, energy, and supplies necessary for an affluent urban life and business activities also rely on the blessings of biodiversity from inside and outside of the country.

Of the estimated 30 million species of creatures that exist on Earth, approximately 40,000 species go extinct each year. A major factor for this rapid biodiversity loss is a lifestyle based on mass production and consumption as well as global warming.

Since biodiversity loss is an issue as critical as climate change, efforts to conserve biodiversity are underway under an international framework*.

* Conference of the Parties (COP) to the Convention on Biological Diversity. Aichi Biodiversity Targets adopted at COP10 in 2010 are global common targets at present. The aim of the targets is to realize a world of living in harmony with nature by 2050. Post-Aichi Biodiversity Targets from 2021 will be discussed and adopted at the next COP15.

The relationship between people and nature is in question

Accelerating climate change measures is important to preserve biodiversity and continue to reap its bounty. However, we have to avoid biodiversity loss due to hasty measures.

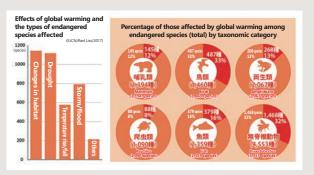
In recent years, the idea of green infrastructure that utilizes the functions of the natural environment has attracted attention. It is one of the most important considerations for the future: achieving both biodiversity conservation and climate change measures.

A United Nation report* pointed out that COVID-19 is potentially a zoonotic disease derived from wildlife, such infectious diseases will increase in the future, and one of the reasons is the destruction of nature by humans.

We are now required to review the relationship between socio-economics and nature, reconsider the lives of each of us, and practice a sustainable lifestyle-the COVID-19 crisis may be a warning in this context.

* Preventing the Next Pandemic, a joint report in July 2020 of the United Nations ment Programme (UNEP) and International Livestock Research Institute (ILRI)

Living in harmony with nature : A slogan to create the future



Source: Website of WWF Japar

Areas in which biodiversity is threatened by Japan's consumption



Source: Annual Report on the Environment, the Sound Material-Cycle Society and Biodiversity in Japan 2020, Ministry of the Environmer

Examples of flood mitigation functions of the natural environment



Drainage of rainwater at city park yoga Park, Setagaya

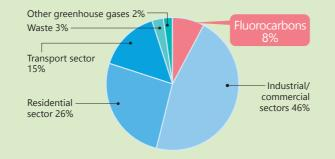
Water retention in satoyama (open light-filled woodland near populated areas) (Zushi Onoji Historical and Environmental Conservation Area Machida City)



Necessity of measures for fluorocarbons

- Fluorocarbons have an enormous greenhouse effect that is several tens to more than 10,000 times that of CO2 and cannot be recovered once released into the atmosphere, having a significant impact on climate change.
- Fluorocarbons account for 8% of greenhouse gas emissions in Tokyo. We need to take urgent measures against the emission of fluorocarbons.
- Fluorocarbons are widely used in appliances such as air-conditioners at offices and commercial facilities and freezer/refrigerator showcases at supermarkets. It is necessary to reduce the leakage of fluorocarbons due to the malfunction or disposal of such equipment.
- Breakdown of greenhouse gas emissions in Tokyo (preliminary results for FY 2018)

Ш

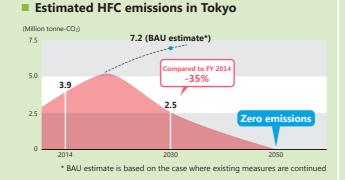


Status quo of measures for fluorocarbons

Status quo Hydrofluorocarbons (HFCs) emissions compared to FY 2014 +38% (5.4 million tonne-CO2eq*) (preliminary results for FY 2018)

* CO2eq is an abbreviation of CO2equivalent, a value calculated using the global warming potential (GWP)

- The use of HCFCs (hydrochlorofluorocarbons), which are regulated as ozone-depleting substances, has shifted to HFCs (hydrofluorocarbons) which do not destroy the ozone layer. In recent years, HFC use has increased, resulting in more emissions.
- Fluorocarbons leak due to aging of equipment, inadequate inspection and maintenance or disposal of equipment. TMG promotes the prevention of fluorocarbon emissions by identifying the actual situation of leakage while in use, gives guidance to businesses at the time of disposal, and promotes the spread of non-fluorocarbon equipment.



Trends in fluorocarbons

Fluorocarbon regulations accelerated globally

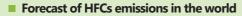
The regulations for the production and sales of fluorocarbons have been applied in stages based on the Montreal Protocol which is an international framework. In addition, to control their emissions throughout the life cycle, an international initiative was established in December 2019 under the leadership of Japan.

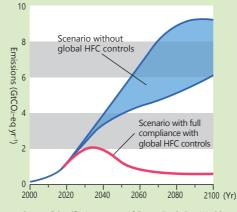
Strengthened domestic regulations

In January 2020, Japan enacted a total ban on the production or import of ozonedepleting HCFCs. With the revised Act on Rational Use and Proper Management of Fluorocarbons in April 2020, obligations and penalties have been reinforced to ensure the recovery of fluorocarbons at the time of the disposal of commercial freezers and air conditioners.

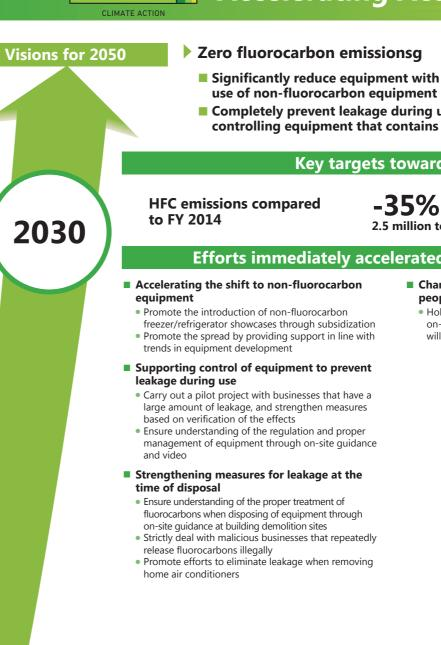
Changes in domestic demand

COVID-19 has made it increasingly important to establish an appropriate cold chain to ensure quality control of pharmaceutical products and food safety. In addition, there is an increase in demand for office air conditioning with enhanced ventilation functions and equipment for cooling digital devices associated with digital transformation, including remote work.





Source: Scientific Assessment of Ozone Depletion, World Meteorological Organization (WMO)/United Nations Environment Programme (UNEP): 2018 (Global Ozone Research and Monitoring Project–Report No 58, 588 pp., Geneva, Switzerland, 2018.) (https://c noaa.gov/assessments/ozone/2018/do 2018OzoneAssessment.pdf)



2030 Carbon-Half Style – Visions for social change

- in more products of such kind on the market
- **Expansion of efforts to eliminate fluorocarbon leakage**

Approaches for 2030 Carbon-Half Style

- Fostering momentum and promoting systematic initiatives
- Support the introduction of non-fluorocarbon equipment according to development trends and awareness to encourage the selection of non-fluorocarbon equipment to create a society where everyone chooses non-fluorocarbon equipment
- Ensure measures against leakage when using or disposing of equipment by utilizing the knowledge obtained through on-site guidance to businesses or pilot projects

Air conditioner etc.



TIME TO ACT Accelerating Actions

- Significantly reduce equipment with fluorocarbons by expanding the
- Completely prevent leakage during use and disposal by strictly controlling equipment that contains fluorocarbons

Key targets toward 2030

-35% (Reduced to approx. 2.5 million tonne-CO2ea)

Efforts immediately accelerated and strengthened

Change in awareness of all the relevant people to prevent fluorocarbon emissions Hold online guality workshops regularly instead of on-site ones during the COVID-19 pandemic, which will not limited to the availability of participants



Video about revision of the fluorocarbon act

Video of equipment inspection procedures

Progress in non-fluorocarbon air conditioners and freezer refrigerators, resulting

 Accelerate cutting emissions and the reduction in the amount of use by utilizing innovative technologies, such as IoT tools, to prevent fluorocarbon leakage at each stage from using to disposing of equipment



Strengthen adaptation measures



- As a report from IPCC (Intergovernmental Panel on Climate Change) indicates that mitigation alone can no longer prevent the impacts of climate change. We need to promote not only mitigation measures to reduce anthropogenic CO₂ emissions but also adaptation measures to reduce the impacts that still remain after implementing the maximum mitigation measures.
- Strategically working on adaptation measures at the city level leads to sustainable economic and social development as well as protecting people's lives.



Status quo of strengthening adaptation measures

Status quo Formulation of the Tokyo Climate Change Adaptation Plan

• The Tokyo Climate Change Adaptation Policy was formulated in December 2019 to confront the impact of climate change in Tokyo and avoid or reduce damage in a wide range of fields, including natural disasters, health, and agriculture, forestry, and fisheries. In addition to the concept indicated in the policy, the Tokyo Climate Change Adaptation Plan was formulated in March 2021 based on the concept of sustainable recovery, incorporating a variety of perspectives, such as the promotion of digital transformation

Five basic strategies for adaptation

- Implement climate change adaptation into all of TMG's initiatives
- Promote climate change adaptation based on scientific knowledge
- Support local efforts in cooperation with municipalities
- Promote dissemination of information, including risks, to facilitate understanding of Tokyo residents
- Promote international cooperation in C40 and other organizations to accelerate intercity collaboration

Trends in adaptation measures

Increasing need for adaptation measures

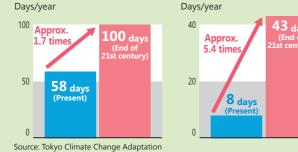
As the impact of climate change has become more serious, the need for adaptation measures is greater than ever. To protect the lives and property of Tokyo residents from increasingly intensified disasters, it is essential for TMG to actively utilize innovative technology and promote more advanced adaptation measures. It is also very important for municipalities, Tokyo residents, and businesses to deepen their understanding of climate change adaptation and promote their efforts.

Concerns about combined damage to vulnerable groups

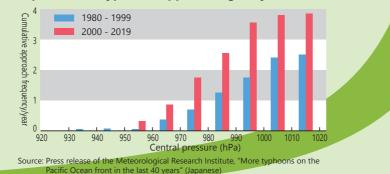
With the spread of COVID-19, there are concerns about the threat of climate change and the combined damage caused by infectious diseases to vulnerable groups. In promoting adaptation measures, it is necessary to enhance the adaptation to not only deal with the threat of climate change, but also various crises related to the lives of Tokyo residents.

Annual number of sweltering days (above 30°C)

Annual number of extremely hot days (above 35°C)



Cumulative frequency distribution of central pressure of typhoons approaching Tokyo



Visions for 2050 the perspective of digital transformation (DX) 2030 Adaptation measures in fields affected by climate change

Natural disasters:

 Promote the utilization of innovative technology and the development of urban facilities in both structural and non-structural aspects against natural threats, such as floods, inland floods, storm surges, and landslides caused by increasingly intensified heavy rains or typhoons

Health:

Implement preventive and ex-post measures to minimize adverse health effects due to temperature rise, including cases of heatstroke and infectious disease as well as health problems due to air pollution



Installation of fine misting (OASE Shibaura, Minato City

Agriculture, forestry, and fisheries:

• Realize a robust agriculture, forestry, and fisheries industry by providing technical guidance for and promoting the spread of switching to items and varieties compatible with temperature rise

Promoting efforts toward adaptation by municipalities, Tokyo residents and businesses by establishing the Local Climate Change Adaptation Center

• In FY 2021, establish the Local Climate Change Adaptation Center in the Tokyo Metropolitan Research Institute for Environmental Protection, which has been engaged in research on countermeasures for the urban heat island effect Provide municipalities with information and advice on climate change and raise awareness of Tokyo residents

- With the aim of realizing a city that protects the lives and property of Tokyo residents as well as continues to attract people and businesses, efforts will be
- made taking into account climate change impacts in the future

Approaches for 2030 Carbon-Half Style

Promoting adaptation measures based on the Tokyo Climate Change Adaptation Plan

 Promote measures to avoid or alleviate damage caused by climate change impacts in all fields (including natural disasters and health, etc.), by incorporating sustainable recovery and digital transformation

2020

TIME TO ACT Accelerating Actions

Minimize risks from climate change impacts

Protect the lives and property of Tokyo residents and realize a city that continues to attract people and businesses

Key targets toward 2030

Through the activities of TMG, Tokyo residents and businesses, efforts made in all fields affected by climate change will take into account climate change impacts in the future, incorporating the concept of sustainable recovery and

Efforts immediately accelerated and strengthened

Water resources and the water environment:

• Reduce the risks posed by severe droughts and deterioration of raw water quality as much as possible

Using drones for on-site investigations in ordinary

• Create a comfortable water environment by improving the combined sewer system

times and in times of disaste

A distant view of a collapsed

area (Photo taken by a drone)



Natural environment:

- Minimize impacts on biodiversity, such as changes in the distribution of organisms
- Enhance efforts to utilize and restore the functions of the natural environment



A close-up view of a

collapsed area (Photo taken

by a drone)

Tokyo Metropolitan Research Institute for Environmenta Protection

2030 Carbon-Half Style – Visions for social change

• Actively provide information on climate change impacts and adaptation in cooperation with the Climate Change Adaptation Center

Column

Improving Air Quality Leads to Climate Change Measures

Relationship between the air quality and climate change impacts

Many of the efforts to reduce air pollutants also have the effect of reducing CO₂ emissions, leading to climate change measures.

Among air pollutants, the reduction of ozone, the main component of photochemical oxidants, and soot (black carbon) in PM2.5 is said to be effective for both avoiding climate change and improving the air environment, attracting the attention of international organizations. In addition, it has been reported that a temperature rise due to global warming promotes production reaction, increasing the concentration of air pollutants, such as ozone.

In this way, improvements in air quality and the avoidance of climate change are closely related.

Changes in the air quality of Tokyo

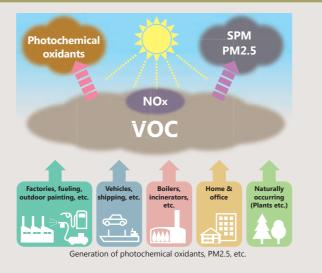
The air quality in Tokyo has improved as a result of the implementation of vehicle emission reduction measures, including diesel vehicle emission control, and measures for factories. That allowed the environmental standards for PM2.5 to be met at all monitoring stations for the first time in FY 2019. Moreover, there have been many reports of improvement in the air quality throughout the world due to stagnant socioeconomic activities associated with COVID-19. In Japan as well, it has been suggested that changes in socio-economic activities due to the measures for the state of emergency have contributed to a decrease in PM2.5 concentration.

Toward further improvement of the air quality

To improve its status as an environmentally conscious city, TMG has set a new target for PM2.5 to the world's most stringent WHO guideline value in order to achieve the highest global standards of air quality:

10 μ g/m³ or less (average of all monitoring stations) by FY 2030

TMG will promote efforts for a clean urban environment together with Tokyo residents and businesses by further accelerating and establishing initiatives, such as measures for vehicle emission reduction, factories, and the Clear Sky Supporter Program as well as deepening their content. In addition, TMG will provide air quality data as open data to encourage the development of measures for air pollution utilizing the latest technologies, such as 5G and Al.



Changes in achievement rates of PM2.5 environmental standards in Tokyo and average concentration of all monitoring stations







TMG is recruiting businesses that work to reduce air pollutants as Clear Sky Supporters and make their efforts public.







outliers by RPA technology

Image of open data

TMG will accelerate efforts to improve the air quality and contribute to climate change measures.

Column

Bicycle Sharing Expanding in Tokyo!

CO₂ reduction and bicycle sharing

Bicycles are not only good for your health but also do not emit any CO₂, thus helping to achieve zero emissions in the transport sector.

The use of a bicycle is recommended to avoid the Three Cs (three conditions which are Closed spaces, Crowds and Close contact) during the COVID-19 pandemic.

Bicycle sharing has rapidly become widespread in recent years as a type of bicycle use. The system allows users to freely rent and return bicycles at multiple cycle stations, and is expected to be used more widely as a means of local transportation.

Situation at home and abroad

Bicycle sharing has been introduced in approximately 2,300 cities, mainly in North America and Europe. In London, Paris, and other cities, it has been well developed and positioned as an alternative or complement to public

Introduction of bicycle sharing at home and abroad

Cities	Bicycles	Stations
Tokyo's 11 cities— wide area interoperation*	9,000	850
London	13,900	840
Paris	23,600	1,200
New York	9,800	750

In Japan, the number of cities introducing bicycle sharing is increasing year by year, amounting to 225 cities as of the end of March 2019.

Edition, ITDP Wide area interoperation in Chiyoda, Chuo, Minato, Shinjuku, Bunkyo, Koto, Shinagawa, Meguro, Ota, Shibuya, Naka

Efforts of Tokyo

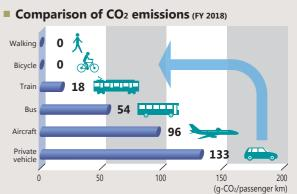
transportation.

In Tokyo, bicycle sharing has been introduced in multiple municipalities. The system features wide area interoperation that enables bicycle use across municipalities, with the amount of use being on the rise.

TMG will make bicycle sharing more convenient and ensure its expanded use by promoting cooperation with multiple businesses to broaden the service area and supporting municipalities working to expand cycle stations.



Environmentally friendly bicycle sharing is becoming more widespread.

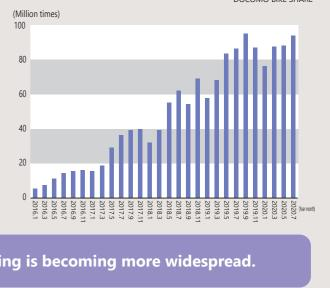


Source: Website of the Ministry of Land, Infrastructure, Transport and Tourism (https://www.mlit.go.jp/sogoseisaku/enviro

Tokyo's 11 cities were those as of January 2021. Other cities are based on The Bike Share Planning Guide 2018



Changes in the amount of use in 11-city wide area interoperation DOCOMO BIKE SHARE



Cooperate with various actors in movements and reform of social systems



Policy

Strengthen cooperation with local municipalities

Necessity of strengthening cooperation with local municipalities

To foster the understanding of Tokyo residents, businesses, and organizations and take action together with them, cooperation with the municipalities most familiar to the residents is indispensable. In order to develop climate change measures with TMG and local municipalities as one body, we will further strengthen cooperation with municipalities that are familiar with local circumstances and have the regional networks and resources of local governments.

Progress of the policy

- Support for efforts toward decarbonization by municipalities Support the efforts of municipalities by adding an assistance menu that contributes to the realization of a Zero Emission Tokyo to a support system for revitalizing local environmental power
- Promotion of sharing of knowledge and cooperation in initiatives Promote the support for and cooperation in effective efforts, such as joint examination of initiatives in the resource management field and the sharing of technologies and expertise of climate change measures
- Number of projects utilized in the project for revitalizing local environmental power (FY 2020)

Special wards	Cities	Towns/village
87 (23)	50 (23)	3 (3)

Further strengthening partnerships with local municipalities

Since TMG declared the realization of a Zero Emission Tokyo, the movement of local governments toward decarbonization has begun to take on momentum. For example, the seven wards and cities in Tokyo declared their own Zero Carbon Cities policies in which they aim for net zero CO₂ emissions by 2050, and the special wards started joint efforts to realize Zero Carbon Cities - Special Wards.

The realization of a Zero Emission Tokyo requires us to expand our efforts throughout Tokyo and encourage actions of all actors. To this end, the role of municipalities capable of developing initiatives according to local circumstances is extremely important.

TMG needs to further strengthen cooperation with municipalities, expand the circle of collaboration between local governments in Tokyo, and accelerate actions in the whole of Tokyo.



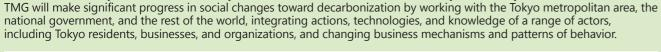
Accelerating actions toward 2030

Municipalities and TMG working together to strongly promote decarbonization with voluntary efforts by all actors, including residents, businesses, and organizations, firmly established

In addition to strongly supporting efforts in line with the circumstances of municipalities, TMG will take leadership in expanding the circle of efforts for decarbonization to local governments in Tokyo.

Support for efforts toward decarbonization according to local characteristics

- Support efforts toward decarbonization by collecting information and exchanging opinions in detail through separate approaches to each municipality, and reviewing subsidy systems based on local needs and issues
- Promoting horizontal development of effective efforts implemented by municipalities
- Foster momentum for decarbonization by creating and utilizing tools that introduce best practices of local governments, TMG's initiatives for its own sustainability, and collaboration and support menus
- Actively provide follow-up for knowledge and issues found during the process of decarbonization through opportunities, such as liaison meetings that help share information between local governments



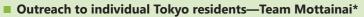
A Zero Emission Tokyo cannot be realized by TMG on its own. CO2 emissions are closely tied to daily lives and routine activities.

Progress of the policy

Collaboration with advanced businesses etc. Foster momentum by working with businesses etc. in each policy, share technology

Necessity of cooperation with various actors

- and knowledge, and implement verification projects Bottle-to-Bottle Tokyo Project in collaboration with the beverage industry
- Tokyo Hydrogen Initiative in collaboration with hydrogen suppliers and automobile
- manufacturers
- Food Waste Reduction Partnership in collaboration with food supply chains



Provide information on the activities of members who are working on energy efficiency or food waste reduction, and promote efforts for households that respond to lifestyle changes, such as increased demand from people spending a long time at home, due to COVID-19

* A framework to communicate the consciousness of "Mottainai" (sense of "too precious to waste") to consumers, collaborate with Tokyo residents, businesses, and organizations working on activities to create an opportunity for behavioral changes, expand the scope of efforts toward decarbonization by Tokyo residents, and support actions for that purpose

Behavioral changes of individuals as they go about their daily life are a prerequisite for building a decarbonized society

Emissions Cas

To build a decarbonized society, it is important to transform the daily activities of individuals into decarbonized and sustainable actions, in addition to the efforts of the administration and businesses.

According to an IEA (International Energy Agency) report, behavioral changes in daily life are considered important in the race to achieve a decarbonized society by 2050.

TMG is impelled to approach those who could not be sufficiently influenced by TMG alone in cooperation with various actors with the same vision by considering changes in life consciousness or lifestyle to be indispensable elements for the sustainable reduction of CO2

Emissions Scenario					
Description					
Lower the setting by 3 degrees					
Raise the setting by 3 degrees					
Hang the laundry instead using a dryer in summer					
Reduce by 7 km/h					
Avoid sudden starts or stops and idling					
Share a ride for car use in urban areas					
Do not use a car for a distance within 10 minutes by bicycle, instead use a bicycle or walk					
Optimize the setting by raising or lowering 3 degrees as appropriate					
Ensure at least three days a week for working from home in 20% of the world					
Substitute low-carbon transportation for flights of less than an hour. Hold web conferencing instead of business flights. Reduce long-distance freight transportation					

It is estimated that approximately 60% of reductions as a result of behavioral changes can be achieved by awareness-raising or mandatory measures taken by the gover Source: Material for the 146th Global Environment Subcommittee, Ministry of the Environ



Accelerating actions toward 2030

Establishing individual practice and connections with various actors of decarbonization actions to put social change on track

We will work with diverse actors, appeal to each consumer for empathy and support from various channels, and aim to establish a sustainable behavior pattern indispensable for accelerating decarbonization actions and further expand the circle of efforts.

- Collaboration with businesses and organizations taking the lead in decarbonization
- Collaborate with businesses and organizations that are actively engaged in decarbonization to accelerate efforts that promote sustainable consumption behavior in the majority of aspects of business and daily life
- Cooperation with TMG's policy partners
- Strengthen cooperation with the Tokyo Environmental Public Service Corporation, which has abundant know-how and on-site capabilities cultivated at Cool Net Tokyo* and the Research Institute for Environmental Protection, and promote efforts that encourage concrete behavioral changes by taking advantage of the corporation's resources

* Cool Net Tokyo is a nickname of the Tokyo Metropolitan Center for Climate Change Actions

- Further fostering a movement for decarbonization actions
- Promote efforts that contribute to fostering momentum, such as public awareness raising activities and the development of specific projects in cooperation with local governments

in the Tokyo metropolitan area and large cities across the country

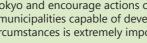




Latelval 50 () 51 () **H**oľ

in August 2020















Local governments declaring aims to be Zero Carbon Cities (From the website of the Ministry of the Environment as of March 23, 2021) Setagaya Ward, Toshima Ward, Adachi Ward, Katsushika Ward, Musashino City, Chofu City, Tama City



TMG's initiatives for its own sustainability

Necessity of TMG's initiatives for its own sustainability

While it is in a position to promote various initiatives, Tokyo is also a large-scale business that consumes a lot of energy and resources. With "Let's Start from Here" in mind, TMG will take the initiative in implementing efforts contributing to the realization of a Zero Emission Tokyo, in order to foster the understanding and cooperation of Tokyo residents, businesses, and organizations.

Progress of the policy

- Greenhouse gas emissions at TMG (governor's bureaus/ departments) compared to FY 2000
- Reduced by 20.9% (FY 2019)

Reduced by 20.8% (FY 2019)

- Energy consumption at TMG (governor's bureaus/ departments) compared to FY 2000
- Renewable power used at TMG facilities (governor's bureaus/ Approx. 3% (FY 2019) departments)
- Have reduced both greenhouse gas emissions and energy consumption by more than 20% compared to base-year levels as a result of an all-out effort to increase energy efficiency, promote the introduction of solar power generation, and expand the use of renewable power based on TMG's Smart Energy Action Plan
- Have strengthened the promotional system in TMG to realize a Zero Emission Tokyo by reorganizing its previous promotion council for the energy field into the Zero Emission TMG Promotion Council that deals with additional fields, including ZEVs, plastics, food waste, and measures for fluorocarbons

"Carbon Half" is an absolute requirement for TMG

It goes without saying that TMG has to take the initiative in accelerating decarbonization action and leading the efforts of Tokyo residents and businesses to realize "Carbon Half" (halve GHG emissions) in the whole of Tokyo.

TMG accounts for more than 1% of the total greenhouse gas emissions in Tokyo, which would mean that the success or failure of its efforts is a touchstone for the realization of a Zero Emission Tokyo.

TMG is an integral part of TIME TO ACT and as such must acknowledge that now is the time to accelerate actions. With the consciousness of "Let's Start from Here," TMG, in its entirety, needs to take a swift and bold action for decarbonization.

TIME TO AC

CLIMATE ACTION

Accelerating actions toward 2030

Achieving "Carbon Half" at TMG and powerfully leading the whole of society by taking concrete initiatives and changing mechanisms and systems to realize Carbon-Half Style

Based on the new Zero Emission TMG Action Plan (FY 2020 - 2024), TMG will set forth a range of goals and efforts toward FY 2024, a waypoint to 2030, and promote decarbonization action as a unit, taking the initiative toward 2030.

Taking the initiative for points on the Zero Emission TMG Action Plan

Main goals and concrete efforts set forth in the plan



- Procure 100% renewable electricity through the TMG Power Plan
- Take the initiative in introducing additional energy efficiency or renewable energy equipment
- Ensure that operational measures are in place by automating energy management and centralizing energy information at TMG facilities
- Ensure that TMG-owned vehicles are replaced with ZEVs in principle, accelerate the introduction of public chargers, and develop hydrogen stations utilizing TMG-owned land
- Promote bottle-to-bottle recycling of plastic bottles at TMG facilities
- Control food waste in restaurants and shops at TMG facilities
- Introduce and upgrade non-fluorocarbon equipment in a planned manner, collect fluorocarbons accordingly at the time of maintenance or disposal of equipment

Strategy VI Engagement and Inclusion

Policy



Necessity of strengthening cooperation with cities and non-state actors around the world

As climate change measures require response on a global basis, we need to enhance and strengthen cooperation with cities and non-state actors around the world. Tokyo will exercise international leadership as one of the world's largest cities and further enhance its initiatives and contribute to decarbonization around the world by deepening inter-city cooperation to share knowledge and technologies.

Progress of the policy

Further strengthening of global networks

 Actively participate in international intercity network activities, such as C40 and ICLEI*, collect information on climate change measures in cities around the world, and provide information on initiatives of TMG * C40: C40 Cities Climate Leadership Group, ICLEI: Local Governments for Sustainability

Environmental support for Asian cities

- In addition to sharing knowledge that contributes to the realization of a Zero Emissions Tokyo, hold technical exchanges on air quality and workshops on resource circulation. Continue providing information on initiatives and exchanging technologies via the Web
- Support the formulation of building decarbonization initiatives in Kuala Lumpur together with the Institute for Global Environmental Strategies (City-to-city Collaboration Programme of the Ministry of the Environment)

Acceptance of overseas visitors in FY 2019

173 groups (3,372 participants) (Asia, Europe, etc.)

Moving the world from Tokyo

As the climate crisis becomes more serious, we must enhance our willingness to act for this crisis throughout the world and take steps toward decarbonization. We are facing another major crisis in the COVID-19 pandemic. A movement aiming for economic recovery from the impacts of this pandemic in conjunction with coping with the climate crisis is gathering pace throughout the world. To develop the climate action movement from Tokyo in the spirit of the "TIME TO ACT" slogan, TMG held a kick-off meeting in February 2021. TMG will accelerate effective efforts by making the most of Tokyo's strong influence and ties with cities around the world to call for climate actions from the world.




Accelerating actions toward 2030

Under the leadership of TMG, international cooperation for decarbonization enhanced with the world accelerating climate actions

TMG will lead the world in decarbonization by collaborating with international intercity networks, such as C40 and ICLEI, as well as a range of actors, including international think tanks, to collect data and knowledge helpful for policy design at TMG and provide information on specific actions.

Development of the climate action movement, TIME TO ACT

- International cooperation based on TMG's experience and know-how
- Expand TMG's measures for buildings and examples of utilizing hydrogen in other cities in collaboration with C40
- Promote policy support for and technology exchange with Asian cities in the fields of sustainable resource circulation and air quality
- · Share new business models as best practices with other cities, TMG's initiatives for its own sustainability, and efforts utilizing green finance
- Effective provision of information and sharing of knowledge through all diplomatic channels
- · Optimize timing for most effective provision of information and methods of outreach in collaboration with experts who have knowledge of international publications
- · Demonstrate the presence of Tokyo at conferences and other occasions which attract high international interest
- Strengthen the collaboration with international think tanks and organizations



Changes in greenhouse gas emissions at TMG

(governor's bureaus/departments)

600 400 200 2014 2015 2016 2017 2018 2019 (EV 2000

Strengthen cooperation with cities and





Researchers of the Beijing Municipal Research Institute of Environmental Protection visiting the Tokyo Metropolitan Research Institute for nmental Protection (Nov. 2019)

Dispatch of officials overseas in FY 2019 23 groups (52 officials) (Yangon, Beijing, New York, etc.)



"Sustainable Recovery TIME TO ACT" (Feb. 2021)







Promote sustainable finance



Necessity of promoting sustainable finance

Finance plays an important role in climate change measures, with environmental finance and investment being a major trend worldwide. To improve its presence as an international financial city and contribute to solving social issues through finance, TMG will revitalize the trend of utilizing investment funds for environmental measures, creating opportunities for Tokyo residents and businesses to invest in environmental measures.

Progress of the policy

Scheme of Tokyo ESG Fund

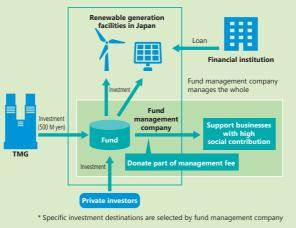
Promotion of ESG investment

TMG invested JPY 500 million in the Tokyo ESG Fund, which has already made its first investment in a renewable power generation business*. We have promoted the spread of ESG investment by holding Tokyo Sustainable Finance Week etc.

* Wind power generation business in Iwate Prefecture with approximately 46,000 kW output, scheduled to start operation in December 2023

Revitalization of the green bond market

Every year TMG issues Tokyo Green Bonds, the first green bond issued by a local government in Japan. This has contributed to the revitalization of the market by increasing the demand from investors year by year-the bid-to-cover ratio of institutional investors increased from 4.1 times in FY 2017 to 8.0 times in FY 2020



Sustainable finance indispensable for decarbonization

ESG investment is steadily expanding as indicated by an increase in the balance of ESG assets held in the world. In Japan, a trend is emerging to positively evaluate businesses that make capital investment for decarbonization.

Further fund injection in both the public and private sectors is essential to change social systems toward the realization of a Zero Emission Tokyo.

To this end, TMG needs to promote initiatives to ensure the flow of funds leading to ESG investment and attract investment from home and abroad by acting as a driving force.



Source: "Finance," January 2020 issue, Ministry of Finance (Japanese) (http://www.mof.go.jp/public_relations finance/202001/202001j.pdf)

TIME TO ACT

CLIMATE ACTION

Accelerating actions toward 2030

Realizing a leading sustainable finance city

We will achieve the rebirth of Tokyo by moving Japanese personal financial assets and enticing investment from the rest of the world by communicating the attractiveness of Japanese businesses with high ESG values.

Tokyo green finance market (tentative name)

 To make Tokyo a city where ESG knowledge, technology, and funds are concentrated on a global scale, consider the establishment of a Tokyo green finance market to collect ESG funds from home and abroad



Subsidy to Support Base of Operations of **Overseas Financial Corporations**

- Provide focused and intensive support for new investment etc. required when an overseas financial business working on green finance starts a business in Tokyo
- Tokyo Green Bonds
 - Support further revitalization of the green bond market and realization of SDGs from the financial sector, such as increasing the issuance in FY 2021
- Sustainable energy fund (tentative name)
- Promote the development of clean energy bases, such as hydrogen stations, and renewable energy power plants through the scheme of a public-private partnership fund that is backed up by investment from TMG





Balance of ESG assets held by region



REALIZING A ZERO EMISSION TOKYO

CHAPTER 04

Ensure the progression to a sustainable city through decarbonization



© Tokyo Convention & Visitors Bureau

Bring about changes toward "Carbon Half" through a variety of approaches

The year 2030, the target year for "Carbon Half," is not just some distant future, but will be here in no time.

The pathway to "Carbon Half" leads to the realization of a Zero Emission Tokyo by 2050. And in order to make it happen, bold redesign and reconstruction of our socio-economic system, rather than just some tweaking of the past, is indispensable.

From the perspective of co-benefits, which aim to contribute to both the progression of climate change measures and resolution of various social issues, we have to refine Tokyo into a city full of attractions, including human-centered urban development that enables good and comfortable living as well as harmony with nature, and affluence, vitality, and the competitiveness that is specific to megacities.

In order to achieve this change, we will collect ideas from all fields and aspects in social life and urban activities to create a new mechanism that will change society based on not only all-out efforts throughout TMG but also cooperation with a range of actors who have the same aspirations for decarbonization, such as Tokyo residents, businesses, organizations, and cities at home and abroad.

Ramp up and accelerate efforts for social change from every angle

The previous chapter shows the visions and approaches in different policy areas for social change leading up to 2030. We need to ramp up efforts to increase the effectiveness of these actions and accelerate the momentum for bold changes.

The next page presents envisaged key considerations from the perspective of backcasting to promote the acceleration and progression of social change. To incorporate them into concrete initiatives and implement them in society, we will need to overcome different challenges, such as garnering the understanding of stakeholders, the resolution of legal issues, and working within financial constraints.

Next fiscal year, TMG will ensure a step toward a decarbonized and sustainable city by discussing what future measures should be taken in light of the perspective of key considerations at the Tokyo Metropolitan Environmental Council as well as involving all actors in the efforts of TMG.







Key considerations to promote the acceleration and progress of social change

Transition to a decarbonized society through a circular economy: Tokyo will change the ways to make, sell, and use things

- Mainstream circular economy-oriented businesses; support consumers' circular choice
- low-carbon materials

Collaboration with all initiatives/projects of TMG

- Cooperate in a range of policy areas, such as buildings/houses, welfare, health, transportation, urban development, disaster preparedness, and industrial initiatives
- Promote the leadership of the entire administration sector (public facilities etc.) including TMG
- Bold use of digital technology and financing
- Utilize big data, depict/evaluate environmental values
- Further cooperation with other regions at home and abroad
- prefectures in the Tokyo metropolitan area
- Human resource development and capacity building to support decarbonization actions
- Activate the exchange of human resources with expertise in climate change measures at businesses or local governments
- Further fostering momentum to encourage a shift in the behavior of each individual Tokyo resident
- Efforts for sustainability, including coexistence with nature and improvements in the air environment

Our key considerations include making the best use of various policy approaches and inventiveness in order to move ahead with these efforts and achieve social change. Some examples of them are:

Promoting policies through various approaches

- Improve accessibility for Tokyo residents and businesses to decarbonization actions
- Create an additional mechanism that enables Tokyo residents and businesses to easily take concrete decarbonization actions together with the administration
- Utilization of incentive-based subsidies
- the level of efforts
- Promoting policies through sunset/sunrise legislation
- Utilize a method of providing generous preferential treatment and specific support measures for a society by presenting in advance what should be institutionalized or standardized in the future
- Others, including the utilization of the public procurement and tax system, encouragement through institutional or regulatory incentives and disincentives

Image of policy promotion



Contribute to the reduction of consumption-based CO₂ by prolonging the life of products and using

Interchange renewable energy with other regions, create demand for hydrogen in collaboration with other

- Utilize subsidy programs that call for active efforts of each entity, including subsidies to promote the development and spread of products that contribute to decarbonization, and subsidies in proportion to

limited time to rapidly establish and implement efforts or initiatives in society, and a means of leading

2024	2025–2029	2030–
		Institutionalization and standardization (Sunrise)

Promote both technological innovations for decarbonization and social implementation of existing and advanced technologies

Acceleration in the movement of technological innovations for decarbonization

Even though the world strengthens and accelerates its efforts toward decarbonization, the realization of zero emissions by 2050 is an extremely daunting challenge and indubitably involves the utilization of technology and innovations.

Considering innovation as the key to achieving decarbonization, the national government will create a JPY 2 trillion fund to support research and development for decarbonization by the private sector. A vast majority of countries are also planning large amounts of fiscal investment to promote technological development in addition to the environmental motivation for decarbonization: the need to recover an economy that has been depressed by the COVID-19 crisis.

Investing in decarbonization technology is seen as an opportunity for growth, as the ability to proactively establish promising decarbonization technology is expected to be a focus of international competition in the near future. Against this backdrop, the industrial world including start-ups is actively moving toward the innovation and social implementation of decarbonization technology based on digital technology etc.

Making the most of existing technology is top priority Support through policies is indispensable to that end

To realize "Carbon Half" by 2030 and a Zero Emission Tokyo by 2050, we have to, instead of simply waiting for future innovations, make the most of existing and advanced technologies with a potential for great CO₂ savings for lower costs, higher performance, and more sophisticated and widespread implementation. To this end, support through policies is essential, including subsidies and institutional support. We also need to strategically consider and implement efforts for regulatory reform and standardization, creating further demand for technology and lowering prices.

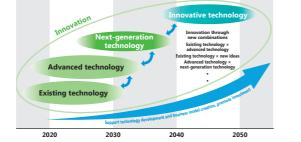
By being committed to ambitious goals and clearly showing the direction of initiatives, TMG aims to realize a virtuous cycle of technologies and initiatives in which we enhance predictability in the private sector to encourage technological development, revitalize the market, and promote investment.

Combine different initiatives to Strongly promote social implementation of existing and advanced technologies

To ensure that existing and advanced technologies with great CO₂ savings, such as storage batteries, fuel cells, and green hydrogen, will become widespread as highly versatile technologies, TMG will support introduction in the initial stages of market launch and additional support in infrastructure development and institutional aspects.

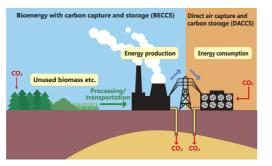
Tokyo will take the initiative in promoting verification projects and encouraging the utilization and spread of technology in Tokyo in collaboration with the private sector at home and abroad that takes on the challenge of business models that utilize advanced technology. In the Bay Area in particular, we will support the swift social implementation of cutting-edge technologies, such as green technology, and realize a sustainable urban model by attracting green technology businesses and developing a variety of projects.

Furthermore, we will strive to create more innovations by building and supporting a mechanism that encourages collaboration between businesses.




Technology development toward 2050

Examples of negative emission technologies to remove CO₂ from the atmosphere

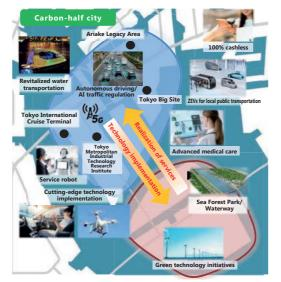


* To introduce these technologies on a large scale, we must consider biodiversity, land use change, and the water cycle.

Priority areas to be supported by the national government for 10 years



Tokyo Bay eSG Project Illustrated visions for 2021 to 2030



National government's 2050 Carbon Neutral Declaration is welcomed Essentials: Clarifying the path to 2030 to take action

The role of the national government is crucial for realizing a decarbonized society

In the fall of 2020, the national government announced the long-awaited 2050 Carbon Neutral Declaration. It is a great pleasure for Japan to be regaining a voice in the international community regarding climate change measures. TMG welcomes the statement of intention of the national government.

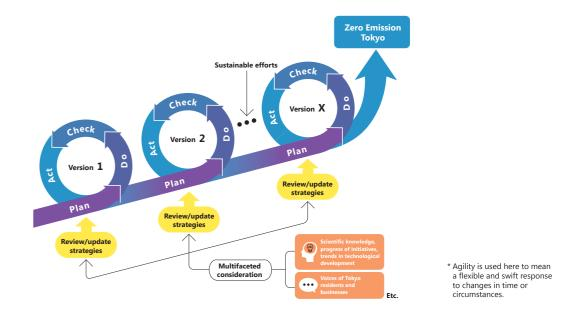
In the face of climate change, we are forced to take concrete action that will lead to net zero emissions by 2050. In accordance with the recognition that efforts during the decade up to 2030 are extremely important given by the IPCC Special Report on Global Warming of 1.5°C, we call for the national government to appropriately clarify new 2030 greenhouse gas targets and clear paths to them at an early stage, and take action for reduction as soon as possible.

Specifically, we strongly urge them to work on carbon pricing as well as incisively promote further improvement of energy efficiency and expansion of the use of renewable energy from manufacturing to buildings and civic life by making full use of the existing and advanced technologies currently available.

Flexible response to changes in time or circumstances - Agility*

Focus on PDCA cycle to continue developing highly effective initiatives

This strategy is intended as a whitepaper with the aim of realizing a Zero Emission Tokyo. We are continuing to monitor and verify the progress of the Zero Emission Tokyo Strategy formulated in December 2019. Against this background, we have shown our vision and efforts toward "Carbon Half" by 2030.



- Since the national government has a major responsibility and role in energy supply, we will press for maximized acceleration of efforts to make renewable energy a major energy source and a dramatic increase in the proportion of renewable energy in electricity by 2030.
- It is also important to link the circular economy policy to climate change measures to promote it in an integrated manner. We hope that the national government will discuss effective policy approaches for the sustainable use of resources and promote decarbonization efforts that will contribute to the achievement of SDGs.
- The role of the national government is crucial for realizing a decarbonized society. We will continue to request that the national government work on the formulation of initiatives to support the independent and proactive efforts of Tokyo and other regions, strive for further technological development toward 2050, and play a leading role in realizing the decarbonized society promoted by the international community.

As the movement toward decarbonization progresses rapidly in the world, we will continue to precisely identify changes in social structure and trends in scientific knowledge and technological development, listen to the opinions of Tokyo residents, businesses, and experts, keep on working on the PDCA cycle, and consider and implement the upgrade of the goals and initiatives as necessary.



Make a solar power generator a must-have home appliance in 2030!

Tokyo is a densely built city with many buildings but it is also a residential city home to approximately 14 million people. In Tokyo, solar panels have not yet been installed on approximately 95% of roofs* that are suitable for solar power generation (This applies to houses including apartment buildings).

* Houses are deemed "suitable (including conditionally suitable)" for installation by the Tokyo Rooftop Solar Register and other programs

Solar power generation

Home appliances that shape a decarbonized society: Solar power generators

If you install solar power generation equipment on the roof of your house, you can use clean electricity yourself, save on electricity bills, sell electricity, and use electricity in the event of a power outage. If you add a storage battery, your house will have the added advantage of high energy self-sufficiency and excellent disaster preparedness.

Installing solar power generation equipment on all eligible roofs of houses in Tokyo can cover approximately 13% of the total power consumption in Tokyo (approximately 41% in the residential sector). The realization of a Zero Emission Tokyo is required to utilize such potential and make a shift to a society in which solar panels are installed as standard at each home like home appliances.

Percentage of renewable power used in Tokyo



Use as power supply during power outages or disasters (daily practice recommended)

In normal times, a solar power generation system operates in a linked operation mode that connects to a power company. By switching the operation mode to the selfsustained operation mode, you can use electricity even in the event of a power outage or emergency.

There are seven steps for actual use as shown below. Practice on a regular basis in case of emergency.

How to use self-sustained operation mode

- (1) Check the location of the outlet for self-sustained operation.
- (2) Read the instruction manual to check how to switch to the self-sustained operation mode.
- (3) Turn off the main circuit breaker.
- (4) Turn off the solar power generation breaker.



- (5) Switch to the self-sustained operation mode.
- (6) Connect the home appliance you wish to the outlet for self-sustained operation and use the appliance.
- (7) Make sure to restore the unit after power restoration: Cancel the self-sustained operation mode ⇒ Turn on the solar power generation breaker ⇒ Turn on the main circuit breaker.

Source: Material of Japan Photovoltaic Energy Association (JPEA)

California, in the United ates, a system that

quires the installation of lar panels in new houses

ted in 2020

In 2030, solar power generation may well be standard in every home.

Zero Emission Tokyo Strategy 2020 Update & Report

Edited and published in March 2021

In March 2021 Policy Planning Section, General Affairs Division, Bureau of Environment, Tokyo Metropolitan Government 8-1 Nishi-Shinjuku 2-chome, Shinjuku-ku, Tokyo 163-8001 TEL (03)5388-3429

Designed by Bunkakobo, Inc. **Printed** by Daito Industrial Printing Co., Ltd.

URL: http://www.kankyo.metro.tokyo.jp/policy_others/ zeroemission_tokyo/strategy_2020update.html

FY 2020 Registration No. (2) 85 Environmental Document No. 32102



